

Long Beach, CA 90808 Tel. 310-900-1000 Fax. 310-900-1077 www.turboairinc.com

Project:		
Model #:		
Item #:		
Available W/H:		Qty:
Approval:		
AIA#:	SIS #:	
CSI Section 11400		

Half Solid Door Heated Cabinet

Reach-In PRO Series

Model : PRO-50-4H

___ FEATURES & BENEFITS =__

Digital temperature control & monitor system

- Keeps food products safe by maintaining constant temperatures
- · Alarm beeps when doors are not sealed
- Early warning alarm program detects issues before malfunction occurs
- · Digital display allows for easy monitoring
- · Sensitive touch display

Ducted fan air distribution system

Maintains temperature within the food zone

On/Off switch

ON/OFF switch is located on control panel

All stainless steel cabinet construction

The PRO series model boasts a stainless steel interior and a 22 gauge stainless steel exterior (galvanized steel top, bottom). It guarantees the utmost in cleanliness and long product life. The PRO series model adds a touch of style to the most refined setting.

Sturdy, clean stainless steel shelving

Shelves are the most important part of cleanliness as they come in direct contact with food. After a while, PVC coated wire shelves may peel, rust and lead to unsanitary conditions. Only the Turbo Air PRO series uniquely provides stainless steel shelving.

■ LED interior lighting

High-density polyurethane insulation

The entire cabinet structure and solid doors are foamed-in-place using high density, CFC free polyurethane insulation.

- Half length stainless steel solid doors with locks
- Self-closing doors with stay open feature at 120 degrees
- Heated cabinet holds 140°F ~ 180°F for the best in food preservation
- Lifetime guaranteed heavy duty hinges and handles

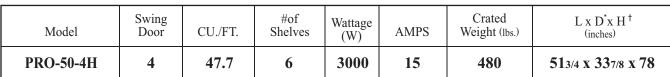












Half Solid Door Heated Cabinet

Model: PRO-50-4H

ELECTRICAL DATA		
Voltage	208~230V/115V/60Hz/1Ph	
Plug Type	NEMA L14-20P	
Full Load Amperes	15	
Wattage (W)	3000	
Cord Length (ft.)	8	
DIMENSIONAL DATA		
# of Doors	4	
# of Racks Accepted	2	
Net Capacity (cu. ft.)	47.7	
Ext. Length Overall (in.)	513/4 (1314mm)	
Ext. Depth Overall (in.)*	337/8 (860mm)	
Ext. Height Overall (in.) [†]	78 (1982mm)	
Int. Length Overall (in.)	421/4 (1073mm)	
Int. Depth Overall (in.)	275/8 (702mm)	
Int. Height Overall (in.)	583/4 (1493mm)	
# of Shelves	6	
Shelf Size (L x D) (in.)	223/4 x 263/8	
Net Weight (lbs.)	422	
Gross Weight (lbs.)	480	

Design and specifications subject to change without notice.

Actual shipping weight may differ due to extra packing materials for product protection.

■ WARRANTY: 3 Year Parts and Labor Warranty

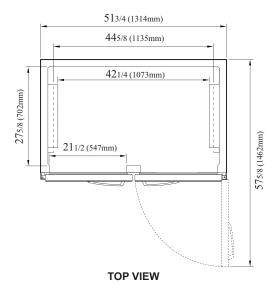
STANDARD FEATURES

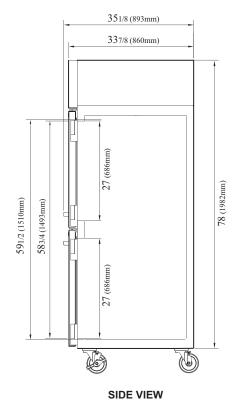
- Door locks
- 4" dia. swivel casters with locks on the front set
- · Easy replaceable one piece magnetic door gaskets
- · Solid and sturdy grille design

OPTIONAL ACCESSORIES

- 5" caster, 1/2" diameter & 13 TPI: M726500100 (non-brake), M726500200 (w/ brake)
- 4.7" leveling seismic leg (1/2", 13 TPI): 30221M0500
- 6" stainless steel leg: 30221M0600
- Additional stainless steel shelf: (L, R) H50R901700
- Tray slides kits: TS23-N1LR(#1), TS23-N1LR HALF, TS23-N4LR(#4), TS23-N4LR HALF, TS23-UNLR-H(Universal), TS23-UNLR-H HALF

PLAN VIEW (unit: inch)





Ver.20230608











■ Turbo Air: 800-627-0032 ■ **GK**: 800-500-3519

■ Warranty: 800-381-7770 ■ AC: 888-900-1002









^{*} Depth does not include 1-1/4" for door handles.

[†] Height does not include 5" for caster height.