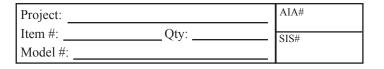


www.glastender.com



# Slide Top Coolers



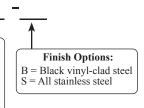


4004503

Meets NSF 7 requirements for closed container products



Size: 24 = 24" One Door 36 = 36" One Door 48 = 48" Two Door 60 = 60" Two Door 72 = 72" Three Door 96 = 96" Four Door



EP 5016978 **Energy Performance** Verified / Rendement Énergétique Vérifié



# Standard Features

- Self-contained refrigeration
- All stainless steel interior with radius corners is easy to keep clean
- One-piece integral top and mullion design
- Easy to plan exterior dimensions: 24" front to back and 24", 36", 48", 60", 72", or 96" left to right
- Exterior available with black vinyl-clad steel front and sides and galvanized steel back, or stainless steel front, sides, and back
- Automatic defrost cycle
- · Automatic condensate evaporator no drain connection required
- Nine foot grounded cord & plug included (exits left rear)
- Optional 4-1/8", 2-7/8" casters or 6" legs are available
- Door lock(s)

### Specifications

#### Electrical

- 120V, 1 phase, 60 Hz
- 4.5 full load amps
- · Dedicated 15 amp circuit is recommended
- Includes a 9-foot NEMA 5-15P grounded cord & plug which exists the left rear of the refrigeration compartment



- Refrigeration
- 1/6 HP
- · R290 refrigerant, 4.41 oz
- 1,300 BTU/hr Refrigeration Capacity (0.11 Tons)
- 1,840 BTU/hr heat rejection
- Operating range: 34°F (1°C) to 40°F (4°C)
- Fin & tube evaporator with forced air circulation Plumbing
- Automatic condensate evaporator. No drain connection required

#### Legs

- Optional 6" legs, specify accessory #STLS-4 (ST24, ST36, ST48, ST60) or #STLS-6 (ST72, ST96)
- 1-5/8" diameter
- · Stainless steel bullet feet

#### **Partitions**

- ST24 includes one vertical wire partition
- ST36 includes two vertical wire partitions
- ST48 includes three vertical wire partitions
- · ST60 and ST72 include four vertical wire partitions
- · ST96 includes five vertical wire partitions

#### Capacity

- 24 

   model = 144 long neck bottles (6.0 cases)
- 36 model = 226 long neck bottles (9.4 cases)
- 48" model = 330 long neck bottles (13.8 cases)
- 60" model = 478 long neck bottles (19.9 cases)
- 72" model = 610 long neck bottles (25.4 cases)
- 96" model = 826 long neck bottles (34.4 cases)

#### Materials

- Stainless steel parts include: top, door, interior and optional legs. Also, front and sides and back on '-S' models
- Black vinyl-clad steel parts include: front and sides on '-B' models
- Galvanized steel parts include: base on all models and exterior back on '-B' models

Glastender, Inc. • 5400 N Michigan Rd • Saginaw, MI • 48604-9780
989.752.4275 • 800.748.0423 • Fax 989.752.4444
www.glastender.com

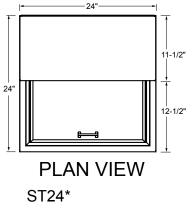
Approval/Notes:

Specifications subject to change without notice. For current specifications please visit our website.

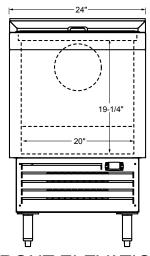
Printed in USA Rev. 03-08-22 ST

# Slide Top Coolers

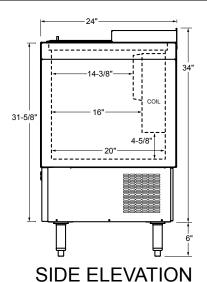
# **Dimensional Information**



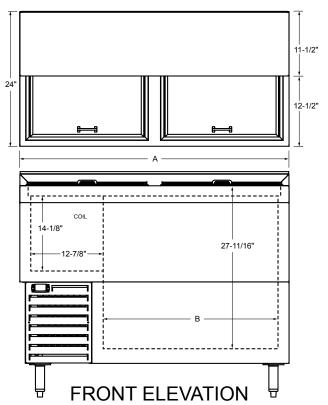
\*ALL MODELS SHOWN WITH OPTIONAL 6" LEGS



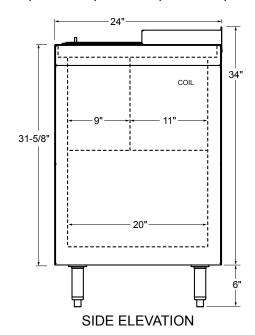
FRONT ELEVATION



# **PLAN VIEW**



ST36\*, ST48\*, ST60\*, ST72\*, ST96\*



Model Α No. of Doors **ST36** 19-1/8" 1 Large ST48 48" 31-1/8" 2 Standard ST60 60" 43-1/8" 1 Large, 1 Standard ST72 72" 55-1/8" 3 Standard ST96 79-1/8" 4 Standard

## **OPTIONAL LEGS AND CASTERS**





2-7/8" \( \overline{\begin{align\*}
\begin{align\*}
2-7/8" CASTER \end{align\*}

