

## STANDARD FEATURES



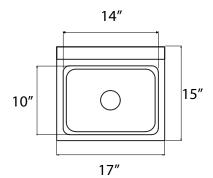
**BLUENIX** 

- Swirl away bowl drainage
- All sink compartments are covered With a full 5/8" radius
- Welded areas are high-speed belt blended to match adjacent surfaces with the continuity of a satin finish
- All Sink Models Equipped with standard strainers with Brass Fittings instead of Aluminum
- Die-stamped creased drain boards for positive drainage

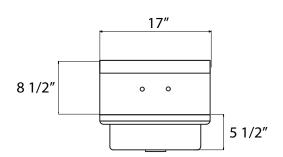
BLUE AIR has right to change specifications without further notice.

## BSH-14/LF

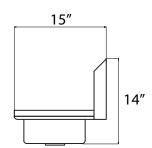
Top view



Front view

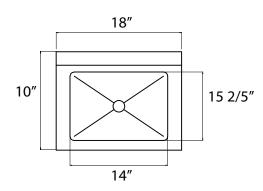


## Side view

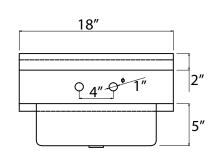


## BSH-14/SP

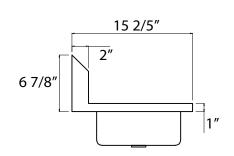
Top view



Front view



Side view







orders@blueairfse.com

