MD472R
MD672R
MD872R

Included

- LED top & shelf lights
- One year parts & labor warranty
- Open reach-in front
- · Remote DX refrigeration
- Stainless steel rear exterior
- Warmest average product temperature of 40°F or less

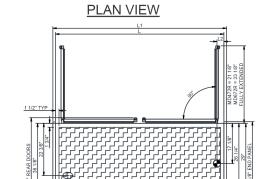


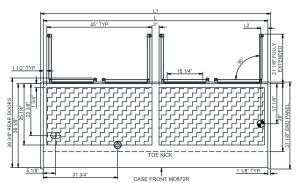
Specify	Standard Features	Additional Options					
EXTERIOR COLOR	Powder coated Silversan Black	Powder coated (stock/non-stock colors)					
INTERIOR COLOR	Powder coated Silversan Black	Stainless steel					
LOWER FRONT PANEL COLOR	Powder coated Silversan Black	Powder coated (stock/non-stock colors)					
		Stainless steel					
BASE SUPPORT	Rail system for shims						
BUMPER FRONT	• 1" Boston bumper (specify color)	1" Stainless steel plate rail bumper					
END PANELS	Full w/stainless steel mirror interior	Cutaway w/glass					
		None (specify per line-up)					
HEADER	Flat header						
PRICE TAG MOLDING	• None	Universal price tag molding (clear w/ open top)					
REAR DOORS	None (solid back panel)	Solid rear swinging door(s) w/lock					
SHELVING	• (4) Lighted clear glass shelves	• (5) Lighted clear glass shelves					
LIGHTS	LED 3500K w/ frosted lens						
ELECTRICAL CONNECTION	Electrical leads (remote)						
REFRIGERATION	Remote DX refrigeration	Remote w/thermostat, solenoid & TXV					
SENSOR	• None	CPC discharge air sensor (remote)					
MISCELLANEOUS		Second year parts & labor warranty					

Structural Concepts

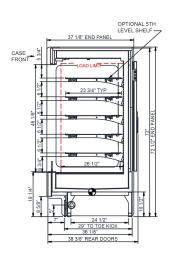
DELIVERING FRESH. ALWAYS.™

Intende	ed Environment: Type I - De	Type I - Designed to operate in ambient conditions of 75°F with 55% relative humidity unless noted otherwise in system information below.							
Zone	Intended Product To Be Display	Warmest Avg Prod Temp ° F							
1	Packaged / unpackaged refriger	40							





SIDE VIEW



REAR DOORS LOADING SPACE									
MODEL	WD x HT x QTY								
MD472R	17" x 47 3/4" x 2								
MD672R	27 1/8" x 47 3/4" x 2								
MD872R	17" x 47 3/4" x 4								

NOTE: ALL DIMENSIONS APPROXIMATE

 \bigcirc

ELECTRICAL JUNCTION BOX (SUPPLIED WITH 6" LEADS OR POWER CORD). LOCATION OF DRAIN TUBE FOR REMOTE REFONLY (SUPPLIED WITH 3/4" OR 11/2" PVC TUBE).

REFRIGERATION LINE CONNECTION.

REMOTE FLOOR SINK & UTILITIES ACCESS AREA.

SELF-CONTAINED CASE SERVICE ACCESS AREA.

DRY CASE SERVICE ACCESS AREA.

	Model Technical Specifications															
Model	L"	L1"	L2"	2" System Circuit Volts			Phs	Freq	Amps	Watts	Wires	NEMA Plug	SST	Conv. Rack BTUH	Para. Rack BTUH	Est Wt
MD472R	48.00	50.25	3.00	Remote (DX)	Circuit #1	110-120	1	60	2.50	149	2+G	Leads Multiple	20.00	5184	4800	900
				Remote (GLYCOL 35%)	Circuit #1	110-120	1	60	2.42	139	2+G	Leads Multiple	20.00	5184	4800	
MD672R	72.00	74.25	3.00	Remote (DX)	Circuit #1	110-120	1	60	2.64	147	2+G	Leads Multiple	20.00	9072	8400	1,250
				Remote (GLYCOL 35%)	Circuit #1	110-120	1	60	2.56	163	2+G	Leads Multiple	20.00	9072	8400	
				Remote (R744 TRANSCRIT	Circuit #1	110-120	1	60	2.64	147	2+G	Leads Multiple		9072	8400	
MD872R	96.00	98.25	3.00	Remote (DX)	Circuit #1	110-120	1	60	4.48	282	2+G	Leads Single	24.00	12312	11400	1,600

*** Does not include electric defrost on freezer models.

Regulatory Approvals: All Models Accordance with AHRI Std 1200 ETL Listed to UL 471 ETL Listed to CAN/CSA 22.2 No. 120

ETL Sanitation to NSF/ANSI 7



Important Notes:

1) Units must be shimmed during installation to ensure the unit is level and plumb.

▲ WARNING: This product can expose you to chemicals, including Urethane (Ethyl Carbamate), which are known to the State of California to cause cancer and birth defects or other reproductive harm. For more information go to www.P65Warnings.ca.gov.