

| Model: | Item #: | Date: |
|----------|---------|--------------|
| Project: | Qty: | Approved By: |

Remote Back Bar Coolers

Royal Series Refrigeration



Specifications

- 134A refrigerant valve installed (standard)
- Optional 404 expansion available

- Refrigeration Thermostat not included
 - 30°F-40°F operating range (set at 35°F) unless specified otherwise
 - 115 V, 1 Phase, 60 Hz.
 - Furnished with a terminal block inside the box for a hard wire connection (supplied by the end user)

Electrical

- NEMA 5-15P Plug Configuration
- Dedicated 15 amp circuit recommended
- BR48: 1.0 amps (lights & fan) 1800 BTUs 16°F-18°F
- BR72: 1.5 amps (lights & fan) 2300 BTUs 16°F-18°F
- BR96: 2.0 amps (lights & fan) 3200 BTUs 16°F-18°F

Interior

- NSF epoxy coated durable wire shelves (one bottom and two adjustable shelves per door)
- Door opening: 19-15/16"W x 29-11/16"H
- Sides: 20 gauge stainless steel or black vinyl

20 gauge stainless steel with coved corners

Front: 20 gauge stainless steel, black vinyl or glass

Exterior

- Back: 20 gauge galvanized steel
- Top: 20 gauge galvanized steel (1" S/S Top option)
- Sliding Door 48" and 96" models doors only available in glass with black trim

Insulation

- Foamed-in-place polyurethane
- 1/2" drain connection required for condensation. Drain line connection will be on the same side as the refrigeration line location selected

Plumbing

A 100V condensate evaporator pan may be used in place of a drain line but it must be installed in a good location. Consult with your refrigeration installation company and check local codes.

Case Quantity

| | 48" (BR48) | 72" (BR72) | 96" (BR96) |
|-------------------|------------|------------|------------|
| Long Neck Bottles | 13 | 21 | 30 |
| 12 oz. Cans | 20 | 34 | 40 |
| Wine Bottles | 136 | 216 | 288 |

Standard Features

- 35"H without top, 36"H w/ optional 1" stainless steel top
- 24" Front to back depth (25" with top)
- Heavy duty self-closing doors
- Swing door models: Stainless steel handles with built-in
- Sliding door models: Glass with black trim sliding doors
- Listed to NSF Standard 7 for open food storage
- Optional 1/3 HP condensing unit available
- Expansion valve installed in unit Type 134A, 404 Refrigerant, or R448A
- All stainless steel, coved corner interior
- NSF epoxy coated durable wire shelves (one bottom and two adjustable shelves per door)
- One supply hook-up side
- 3/8" supply outlets, 1/4" supply inlets
- 1-Year parts only warranty (no labor)
- 1-Year compressor, (If purchased) parts only warranty (no

Optional Accessories

| Model | Description |
|--------|--|
| BS-100 | 6" Stainless Steel Legs (Set of 4) |
| BS-101 | 6" Stainless Steel Legs (Set of 6) |
| BS-102 | 4" Stainless Steel Legs (Set of 4) |
| BS-103 | 4" Stainless Steel Legs (Set of 6) |
| BS-106 | Left Side Stainless Steel Kick Plate |
| BS-107 | Right Side Stainless Steel Kick Plate |
| BC-130 | 1" Ultra Low Profile Casters (Set of 4) |
| BC-131 | 1" Ultra Low Profile Casters (Set of 6) |
| BC-132 | 2" Low Profile Casters (Set of 4) |
| BC-133 | 2" Low Profile Casters (Set of 6) |
| BC-134 | 3" Casters (Set of 4) |
| BC-135 | 3" Casters (Set of 6) |
| BS-148 | 48" Stainless Steel Front Kick Plate |
| BS-172 | 72" Stainless Steel Front Kick Plate |
| BS-196 | 96" Stainless Steel Front Kick Plate |
| BS-600 | 110V Solenoid Valve & Thermostat |
| BC-500 | 1/3 HP Condensing Unit (R134A Refrigerant) |
| BC-501 | 1/2 HP Condensing Unit (R404A Refrigerant) |
| BC-811 | Side Guard Rail for Shelving |









| Model: | | |
|--------|--|--|
| | | |

_ Item #: ____

Date:_

Project:_

Qty:___

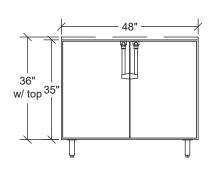
Approved By:

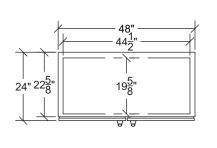
Remote Back Bar Coolers

Royal Series Refrigeration

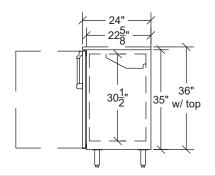
Swing Doors

| Base Model | Length | Doors | Weight |
|------------|--------|-------|----------|
| BR48 | 36" | 2 | 280 lbs. |



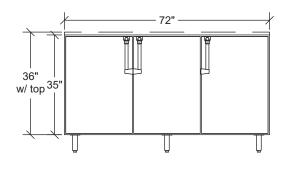


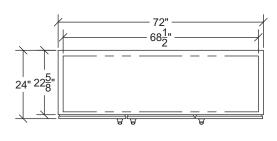
This side view applies to Swing Door Base Models BR48, BR72, and BR96



Swing Doors

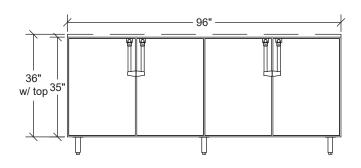
| Base Model | Length | Doors | Weight |
|------------|--------|-------|----------|
| BR72 | 72" | 3 | 395 lbs. |

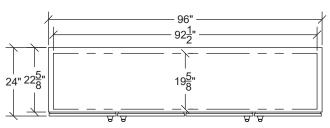




Swing Doors

| Base Model | Length | Doors | Weight |
|------------|--------|-------|----------|
| BR96 | 96" | 4 | 510 lbs. |











NOTE: Optional casters raise height 1" higher than wheel size. Optional 4" or 6" legs available.



| Model: | Item #: | Date: |
|--------|---------|-------|
| | | |

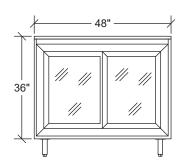
Project:_____ Qty:____

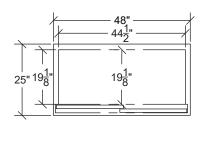
Royal Series Refrigeration

Remote Back Bar Coolers

Sliding Doors

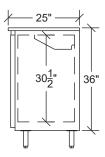
| Base Model | Length | Doors | Weight |
|------------|--------|-------|----------|
| BR48 | 36" | 2 | 280 lbs. |





This side view applies to Sliding Door Base Models BR48 and BR96

Approved By:



Sliding Doors

| Base Model | Length | Doors | Weight |
|------------|--------|-------|----------|
| BR96 | 96" | 4 | 510 lbs. |

