



SURFACE MOUNT SERIES WITH CUTOUT 8 1/2" X 34"

- Designed specifically for Metropolis[™] T draft towers.
- Add European style while creating dispense excitement.
- Condition the glass before pouring invert glass, push down on sprayer for cold water rinsing.
- Robust 18 gauge stainless steel construction.



DP-MET-T-34GR-Z

Stainless Steel



DP-MET-T-PVD-34GR-Z

PVD Brass / Stainless Steel



www.micromatic.com • 1 (866) 327-4159

SURFACE MOUNT SERIES DRIP TRAY

Job Number:______ Location: _



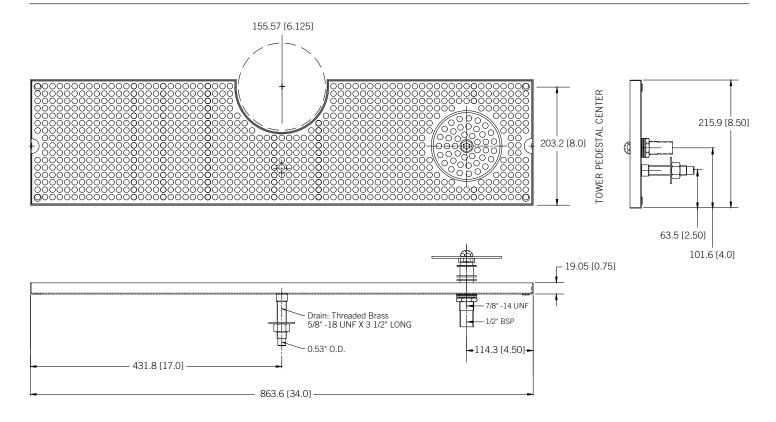
Part No.	Dimensions	Finish	Shipping Weight
☐ DP-MET-T-34GR-Z	8 1/2"W x 34"L x 3/4"H	Stainless Steel	TBD
			TBD
□ DP-MET-T-PVD-34GR-Z	8 1/2"W x 34"L x 3/4"H	PVD Brass / Stainless Steel	TBD
			TBD

Rinser Water Inlet Installation

- Always check local plumbing codes first.
- Install in-line water regulator set at 15 PSI from the street water supply.
- Install a shutoff on the rinser water supply.

NOTE: It is recommended a licensed plumber connect the glass rinser to the water supply line. Always use an in-line shut-off and water pressure regulator. Micro Matic shall not be held liable for damage caused by improper installation.

Dimensions





Toll-Free: 1-866-327-4159 www.micromatic.com

West

19791 Bahama St. Northridge, CA 91324 Tel. (818) 701-9765 Fax. (818) 701-9844

Central

10726 North Second St. Machesney Park, IL 61115 Tel. (815) 968-7557 Fax. (815) 968-0363

Southeast

15111 Dispense Ln. Brooksville, FL 34604 Tel. (352) 799-6331 Fax. (352) 796-2429

Northeast

4601 Saucon Creek Rd. Center Valley, PA 18034 Tel. (610) 625-4464 Fax. (610) 625-4466