DCM-271BAH

CUBELET ICE MACHINE AND WATER DISPENSER

WxDxH 165/8" x 241/4" x 313/4" *

*including 4" legs





Lower buttons for easy wheelchair access

















DCM-271BAH

07/02/24 Item # 13549

Item #: Project: _ ΔΙΔ#٠

Features

- LED touch buttons, upper and lower
- ► 10^{1/4}" cup clearance
- Quieter operation
- ADA Compliant



- · Attractive modern design
- · Easy to chew, Cubelet ice
- Up to 257 lbs. of ice production per 24 hours
- Built-in storage capacity of 0.3ft³/10 lbs.*
- · Durable stainless steel drain pan grate
- · Easy-cleaning removable spout • 2-second flush cycle every hour





- · R-404A Refrigerant

Warranty: 3 Year Parts & Labor on entire machine.

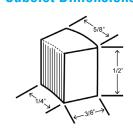
5 Year Parts on Compressor; air-cooled condenser coil. Valid in United States, Canada, Puerto Rico and U.S. Territories. Contact factory for warranty in other countries.

*Rated in accordance with AHRI Standard 820(I-P). Capacity based on 100% of total volume x 30 lb/ft3 average density of ice.

Shipping: (LxWxH) 20.88" x 30.63" X 36.25" Volume: 13.42ft3

		ICE PRODUCTION		WATER USAGE		ELECTRICAL						
Condenser	Model			Potable Gal. per 100 lbs. 90°/ 70°F	Condenser Gal. per 100 lbs. 90°/ 70°F	kWh Used per 100 lbs. 90°/ 70°F	Min. Circuit/ Max. Fuse Size	Amperage	Voltage	Heat Rejection BTU/hr.	Refrigerant Charge Amount	Net / Ship Weight (lbs.)
Air-Cooled	DCM-271BAH	257	196	12.0	N/A	6.9	15A	8.5A	115V/60/1	3,300	14.8 oz	136 / 154

Cubelet Dimensions*



* approximate size in inches, image not to scale

Operating Limits

· Ambient Temp Range 45 - 100°F · Water Temp Range 45 - 90°F

 Water Pressure 10 - 113 PSIG 104 - 127V Voltage Range

• If GFCI is required, a GFCI breaker MUST be used in lieu of GFCI receptacle

· Allow 6" (15cm) clearance at rear and sides for proper air circulation and ease of maintenace and/ or service should they be required. Allow 24" (61 cm) clearance at top to allow for removal of auger.

Not intended for outdoor use - avoid placement in direct sunlight.

- · Icemaker Water Supply Line: Minimum 1/4" Nominal ID Copper Water Tubing or Equivalent
- Icemaker Drain Line: Minimum 3/4" Nominal ID Hard Pipe or Equivalent
- 3/4" MPT drain

Water Filter

Please refer to water filter specification sheet for recommendations.

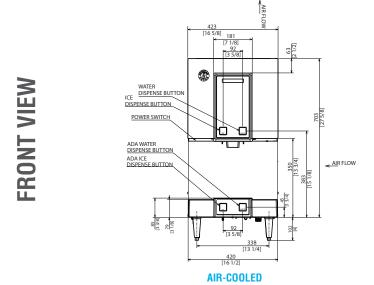
Hoshizaki reserves the right to change specifications without notice.

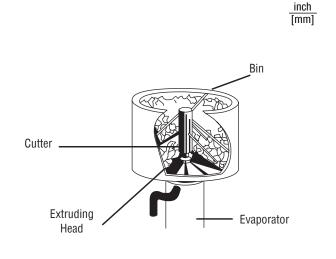
Power cord included..

DCM-271BAH

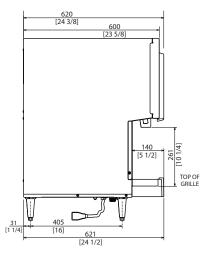
CUBELET ICE MACHINE AND WATER DISPENSER

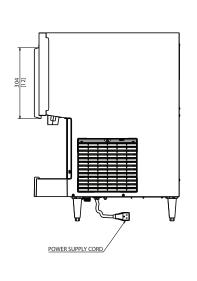







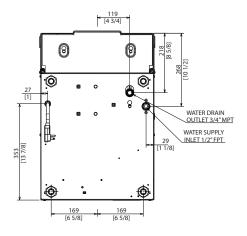








AIR-COOLED



AIR-COOLED

NOTE: DCM-271BAH is made to pair with SD-271 stand. Placing a DCM-271BAH on SD-270 stand will require a new drain hole to be cut.