KM-1601MRJZ(3)



KM-1601MRJZ(3) 07/02/24 Item # 13657

MODULAR CRESCENT CUBER

W x D x H 30" x 27^{3/8}" x 41^{5/8}"

KM EDGE

KM-1601MRJZ

Remote Air-Cooled 1 Phase Shown on optional bin: B-900

KM-1601MRJZ3

Remote Air-Cooled 3 Phase



















Features

- Individual crescent cube
- Stainless steel evaporator
- ► CycleSaver[™] design CycleSaver



- Up to 1653 lbs. of ice production per 24 hours
- · Durable stainless steel exterior
- EverCheck[™] alert system evercheck
- R-404A Refrigerant

Available on Bins:

B-500SF B-800SF B-1150SS B-1500SS* B-700SF B-900SF B-1300SS B-1650SS*

Top kit may be required. See Bin Spec Sheets. *Two unit application only.

3 Year Parts & Labor on entire machine. 5 Year Parts & Labor on Evaporator.

5 Year Parts on Compressor; air-cooled condenser coil.

Valid in United States, Canada, Puerto Rico and U.S. Territories. Contact factory for warranty in other countries.

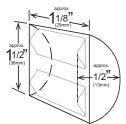
Shipping: (LxWxH) 51.75" x 33" X 48" Volume: 47.44ft3

			ICE PRODUCTION		WATER USAGE		ELECTRICAL							
C	ondenser	Model		er Temp 24 hours 90°/ 70°F	Potable Gal. per 100 lbs. 90°/ 70°F	Condenser Gal. per 100 lbs. 90°/ 70°F	kWh Used per 100 lbs. 90°/ 70°F	Min. Circuit/ Max. Fuse Size	Amperage	Voltage	Circuit Wires (including ground)	Heat Rejection BTU/hr.	Refrigerant Charge Amount	Net / Ship Weight (lbs.)
1 Phase	Remote	KM-1601MRJZ	1594	1550	18.0	N/A	4.35	20A	15.9A	208-230V/60/1	4*	24,300	8 lbs. 2.5 oz. 15 lbs. 14 oz.†	259 / 316
3 Phase	Remote	KM-1601MRJZ3	1653	1550	18.0	N/A	4.09	20A	12.9A	208-230V/60/3	4	23,300	8 lbs. 2.5 oz. 15 lbs. 14 oz.†	259 / 316

^{*}If neutral is not available, transformer kit (HS-5030) is required. Refer to Instruction Manual for installation and electrical requirements.

†(with condenser)

KM*Edge*™Cube Dimensions*



* approximate size in inches, image not to scale

Operating Limits

 Ambient Temp Range 45 - 100°F

 Water Temp Range 45 - 90°F

10 - 113 PSIG Water Pressure 187 - 253V Voltage Range

If GFCI is required, a GFCI breaker MUST be used in lieu of GFCI receptacle

- · Panels easily removed and all components accessible for service.
- Allow 6" (15 cm) clearance at rear, sides, and top for proper air circulation and ease of maintenance/ service

- Icemaker Water Supply Line: Minimum 3/8" Nominal ID Copper Water Tubing or Equivalent
- Icemaker Drain Line: Minimum 3/4" Nominal ID Hard Pipe or Equivalent

Water Filter

Please refer to water filter spec sheet for recommended configurations.

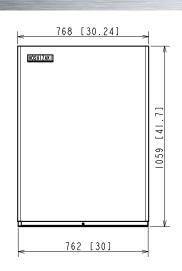
Line sets for Z models require brazing. Z model head must match Z model remote condenser.

Hoshizaki reserves the right to change specifications without notice.

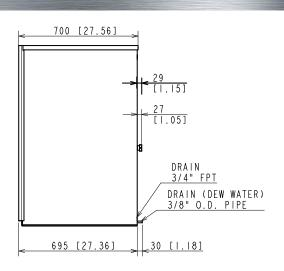


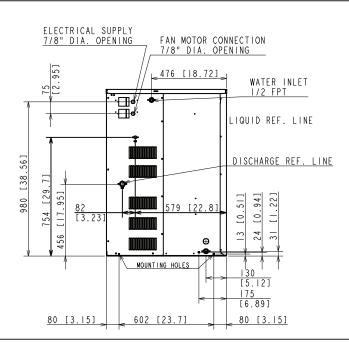
KM-1601MRJZ(3)

MODULAR CRESCENT CUBER

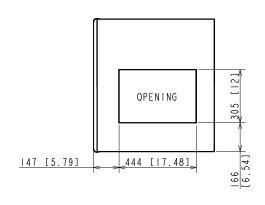


IDE VIEW



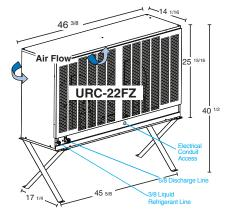


BOTTOM VIEW



URC-22FZ Remote Condenser (Sold Separately)

(W x D x H) 46 3/8 X 14 1/16 X 40 1/2 For Use with KM-1601 MRJZ(3)



Brazed Line Sets

(Sold Separately) 25' HS-5323 35' HS-5324 55' HS-5325



Voltage supply for the URC Remote Condenser is supplied from the Ice Maker. No additional circuit is required.