

Project:	AIA#
Item:	
Location:	SIS#
Approved:	

MARKETMAX® BOTTOM MOUNT WINE REFRIGERATOR

MMR49HC White Hinged Double Glass Door Hydrocarbon Series

MODEL: MMR49HC-1-W-WINE



7 Year Parts/Labor Warranty 7 Year Compressor Warranty

CABINET CONSTRUCTION

- Exterior features durable white painted steel
- Heavy-duty interior construction includes white coated steel walls
- Modern one-piece grille
- Full electronic control
- Door locks
- Refrigerators have double pane lowE argon filled glass doors
- Self-closing doors with 120° stay-open feature
- Snap-in gaskets, easy to remove for cleaning or replacement
- LED lighting
- Brightly lit sign panel
- Ten (10) heavy-duty epoxy coated wire shelves
- Four (4) shelf clips included per shelf
- Self-contained bottom mount refrigeration system
- Leveling feet standard

OPTIONS & ACCESSORIES

- Stainless steel or black exterior
- Stainless steel or black interior
- Wine rack upgrades: flat and curved (see page 3 for options)
- Additional shelves
- Shelf clips
- 3" or 6" Casters
- 6" Legs or seismic/flanged legs
- Electronic door lock (must be ordered at time of unit order)
- Custom wine signage (see page 3 for options)
- Left and right hand door swing (at time of order)
- Remote option* (see note on back on page)

REFRIGERATION SYSTEM

- Uses environmentally friendly, energy efficient R290 refrigerant, and meets all regulatory requirements for CARB, SNAP, DOE & more
- Non-electric defrost with hot gas condensate evaporation
- Epoxy coated evaporator coil
- Maintains product temperatures between 35°F to 62°F





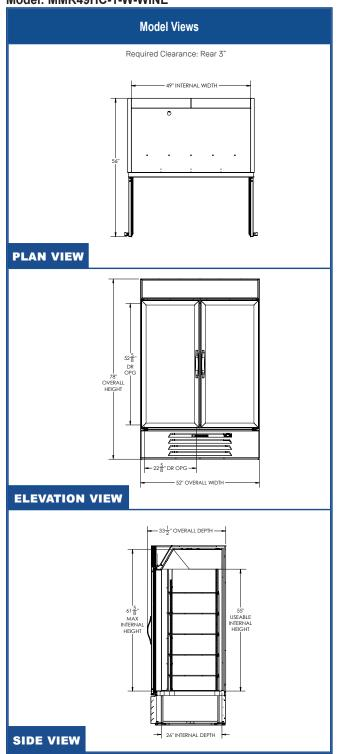


MODEL	MMR49HC-1-W-WINE				
EXTERNAL DIMENSIONAL DATA					
Width Overall	52"				
Depth Overall (with handle)	33 ½"				
Height Overall	78"				
Number of Doors	2				
Depth with Door Open 90°	56"				
Door Openings (in)	22 ⁵⁄s" x 52 ⁵⁄s"				
INTERNAL DIMENSIONAL DATA					
NET Capacity (cubic ft.)	46.15				
Internal Width Overall (in)	49"				
Internal Depth Overall (in)	26"				
Internal Height Overall (in)	61 % "				
Internal Height Usable (in)	55"				
No. of Shelves	10				
ELECTRICAL DATA					
Full Load Amperes 115/60/1	3.9				
REFRIGERATION DATA					
Horsepower	1/3				
Capacity (BTU/Hr)	2291				
Heat Rejection (BTU/Hr)	2291				
Charge (lbs/grams/ounce)	0.2535 / 115 / 4.06				
SHIPPING DATA					
Gross Weight (crated lbs)	565 lbs				
Height - Crated	85"				
Width - Crated	55"				
Depth - Crated	37"				

*NOTE: Remote units are field wired and come with 6" legs. Refrigerant must be specified at time of order.

We reserve the right to change specifications and product design without notice. Such revisions do not entitle the buyer to corresponding changes, improvements, additions or replacements for previously purchased equipment. Dimensional tolerances +/- 1/4°. Metric dimensions (MM).

Bottom Mount Reach-In Glass Door Wine Refrigerator Model: MMR49HC-1-W-WINE



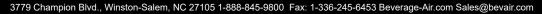


115/60/1 NEMA 5-15P

ELECTRICAL CONNECTION

Unit pre-wired at factory and include 8' long cord and plug set.









WINE OPTION UPGRADES

SIGNAGE

Two wine header panels to choose from to call attention to the wine selection



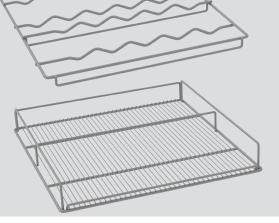
SHELVING

We offer curved and flat wine racks, designed to secure the bottles while keeping them prominently on display. Available in white, black, and chrome finish.









CONTROLLER

Easily programmed to keep unit and its contents at the necessary set point (between 35-62° F)







Notes:			