

ELECTRIC HOT FOOD TABLES

WITH UNDERSHELF





Item #:	_ Qty #:
Model #:	
Project #:	

Featuring as Standard: "THE PROVEN"

ORIGINAL ADVANCE TABCO

Adjustable Undershelf with Die Cast Leg Clamp

FEATURES:

Stainless steel body and top Galvanized adjustable legs & bullet feet Galvanized undershelf

Fiberglass insulation between each compartment Units intended for dry use. For hot water bath, must use optional Spillage Pans # SP-A (Aluminum) or # SP-S (Stainless)

Stainless steel 8" support shelf with removable 3/8" thick poly cutting board - Ships K.D.

MATERIAL:

TOP: 20 gauge #302 stainless steel with die stamped pan openings. (11.875" x 20.062") BODY: 22 gauge #430 stainless steel LEGS: 1 5/8" diameter tubular galvanized steel 1" adjustable bullet feet

Stainless steel gussets

UNDERSHELF: Galvanized steel LINERS: 8" deep, 22 Gauge galvanized (standard)

or #302 stainless steel upgrade (Model # SU-32)

CUTTING BOARD: White Thermoplastic CUTTING BOARD BRACKETS: 16 gauge, #302 stainless steel

ELECTRICAL:

120V units yield 500 Watts 208V/240V dual voltage units yield 750 Watts at 208V and 1000 Watts at 240V 8' electrical cord with plug Infinite control knobs Indicator lights



Model #	l an mile	Width*	# of Wells	V-14-		Watts	NEMA	Wt.	Cu. Ft.
Model #	Length	widiii	weiis	Volts	Amps	walls	Plug	WL.	FL.
HF-2E-120	A = 31-13/16"	30-5/8"	2	120	8.33	1000	5-20P	92 lbs.	28
HF-3E-120	B = 47-1/8"	30-5/8"	3	120	12.50	1500	5-20P	130 lbs.	41.32
HF-4E-120	C = 62-7/16"	30-5/8"	4	120	16.67	2000	L5-30P	152 lbs.	54.55
HF-2E-240	A = 31-13/16"	30-5/8"	2	208/240	7.21/8.33	1500/2000	6-20P	92 lbs.	28
HF-3E-240	B = 47-1/8"	30-5/8"	3	208/240	10.82/12.50	2250/3000	6-20P	130 lbs.	41.32
HF-4E-240	C = 62-7/16"	30-5/8"	4	208/240	14.42/16.67	3000/4000	L6-30P	152 lbs.	54.55
HF-5E-240	D = 77-3/4"	30-5/8"	5	208/240	18.03/20.84	3750/5000	L6-30P	170 lbs.	66.94

*Width Includes 8" Cutting Board

NOTE: Units are not designed to cook or heat frozen or refrigerated foods. Food placed in tables should already be hot, and the table will maintain the proper temperatures

NEMA PLUGS: Your plug will look like this...









Stainless Steel Legs & Undershelf Upgrade 2 Well Table 3 Well Table 4 Well Table 5 Well Table SU-23A SU-23B SU-23C SU-23D



NOTE: For international applications, plug may need to be replaced (by others) in field.



Customer Service Available To Assist You 1-800-645-3166 8:30 am - 7:00 pm E.S.T.

For Orders & Customer Service:

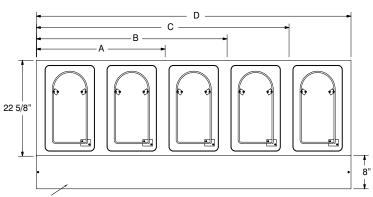
Email: customer@advancetabco.com or Fax: 631-242-6900

For Smart Fabrication™ Quotes:

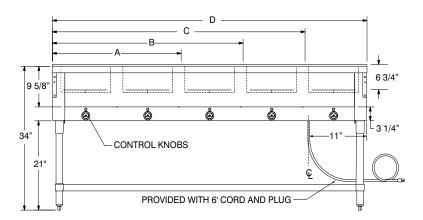
Email: smartfab@advancetabco.com or Fax: 631-586-2933

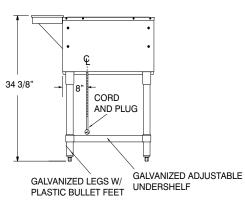
DIMENSIONS and SPECIFICATIONS

TOL ± .125" ALL DIMENSIONS ARE TYPICAL



POLY CUTTING BOARD SHELF





Food Table Shelving



Model	Length	Approx Wt.	Cu. Ft.
TBS-2	31-13/16"	34 lbs.	2
TBS-3	47-1/8"	42 lbs.	3
TBS-4	62-7/16"	47 lbs.	4
TBS-5	77-3/4"	55 lbs.	4



Acrylic Side Panels for Buffet Shelf

Add side panels to meet additional NSF requirements (2 panels per side)

TBP-1 One Side TBP-2 Two Sides

Field Installation Available



10" Wide Serving Shelf with Built-In Food Shield

Model	Length	Approx Wt.	Cu. Ft.
TSS-2	31-13/16"	18 lbs.	2
TSS-3	47-1/8"	23 lbs.	3
TSS-4	62-7/16"	30 lbs.	4
TSS-5	77-3/4"	35 lbs.	4



Acrylic Side Panel for Serving Shelf

Add side panels to meet additional NSF requirements (1 panel per side)

TSP-1 One Side TSP-2 Two Sides

Field Installation Available

Food Table Accessories

Visit our website for additional Food Table Accessories



SP-A - Spillage Pan

SU-25S Add Casters to Food Units with Undershelf (Includes 4 -5" Swivel Casters, 2 w/ Brakes & Legs That Maintain Height)

TCB-OMIT Remove Poly Cutting Board & Shelf CB-OMIT Remove Poly Cutting Board Only

SP-A Aluminum Spillage Pan

SP-S Stainless Steel Spillage Pan

SU-45A 12" x 1" Adapter Bar

SU-45B 20" x 3" Adapter Bar



ADVANCE TABCO is constantly engaged in a program of improving our products. Therefore, we reserve the right to change specifications without prior notice.