## HSM Series Heated Shelf Merchandiser

HSM-36/2S/T (F), HSM 36/3S/T & HSM-36/5S/T

UL

Featuring exclusive Halo Heat® technology, Alto-Shaam heated shelf merchandisers provide precise top and bottom heat for the highest quality prepared food and longer hold times.

Hold a variety of grab-and-go products, including rotisserie chickens, pizza, sandwiches, and more. Drive foodservice profits with hot, ready-to-eat meals. Convenient, fresh meals are displayed in an aesthetically pleasing, customizable merchandiser.

**Experience better quality food** with gentle, even and precise Halo Heat<sup>®</sup> fanless technology to keep food from drying out.

Flexibility to control individual shelf temperatures allows you to hold a variety of products at the proper temperature.

**Boost impulse sales** with LED-lighted shelves, customized branding, backlit interchangeable graphics, pricing rails and window sides.

Simple operation and easy cleaning keeps delis and graband-go areas operating smoothly.

Easy-to-load shelves-pass-through option available for added convenience.

Made in the USA with a commitment to quality. Alto-Shaam is ISO 9001:2015-certified.

#### **Standard Features**

- Adjustable thermostat per shelf with a heat-on indicator light
- Latched access panel on the front of the merchandiser
- Four casters (floor standing models); four legs (countertop models)

16 HSM-36/2S/T/(F):

Two [2] 32-7/8" (835mm) width shelves, Eight [8] chicken boats with dome cover per shelf.

#### HSM-36/3S/T:

Three (3) 32-7/8" (835mm) width shelves, Eight (8) chicken boats with dome cover per shelf.

### 40 HSM-36/55/T:

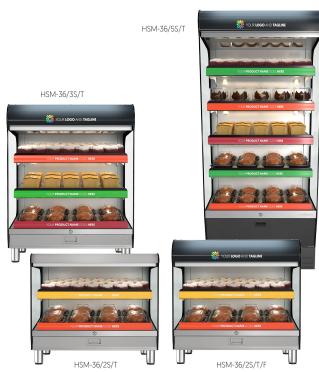
Five [5] 32-7/8" (835mm) width shelves, Eight (8) chicken boats with dome cover per shelf.



HSM-36/2S/T(F): 48 lb [22 kg]	24 lb (11 kg) per shelf
HSM-36/3S/T: 72 lb [33 kg]	24 lb (11 kg) per shelf
HSM-36/5S/T: 120 lb [54 kg]	24 lb (11 kg) per shelf

CHECK FIRST

- Merchandiser must be installed level.
- Merchandiser must not be installed in any area where it may be affected by steam, grease, dripping water, high temperatures, or any other severely adverse conditions.



#### Configurations (select one)

#### Model

□ HSM-36/2S/T	□ HSM-36/3S/T
□ HSM-36/3S/T/F	□ HSM-36/5S/T

#### **Electrical**

□ 120V, 1PH (HSM-36/2S/T or HSM-36/2S/F only) □ 208–240V, 1PH

#### Door Options

- □ None (reach-in models only)
- □ Rear slide (pass-through models only)
- □ Rear swing (pass-through models only)
- □ Front swing (reach-in and pass-through models)

#### Legs or Casters (floor standing)

□ 4"-6" (102mm-153mm) adjustable legs (5025454) □ 3" (76mm) casters (Standard)

#### Legs or Display Base (countertop)

□ 4"-6" (102mm-153mm) adjustable legs: [Standard] (5026182)
 □ HSM-36/3S Display Base, with casters (5026176)
 □ HSM-36/3S Display Base, with legs (5026182)

#### Accessories (select all that apply)

- Note: Unit ships without graphics unless selected Signage panel, POP Display
- □ Signage panel, shelf Rotisserie Chicken
- □ Signage panel, shelf Hot Sandwiches
- □ Signage panel, shelf Barbecue Ribs
- □ Signage panel, shelf Hot & Tasty
- $\square$  Signage panel, shelf Grab & Go
- □ Signage panel, shelf Hot & Fresh
- Shelf insert for magnetic signage panels, HSM-36 (1027305).
  Magnetic signage panels to be provided by customer.



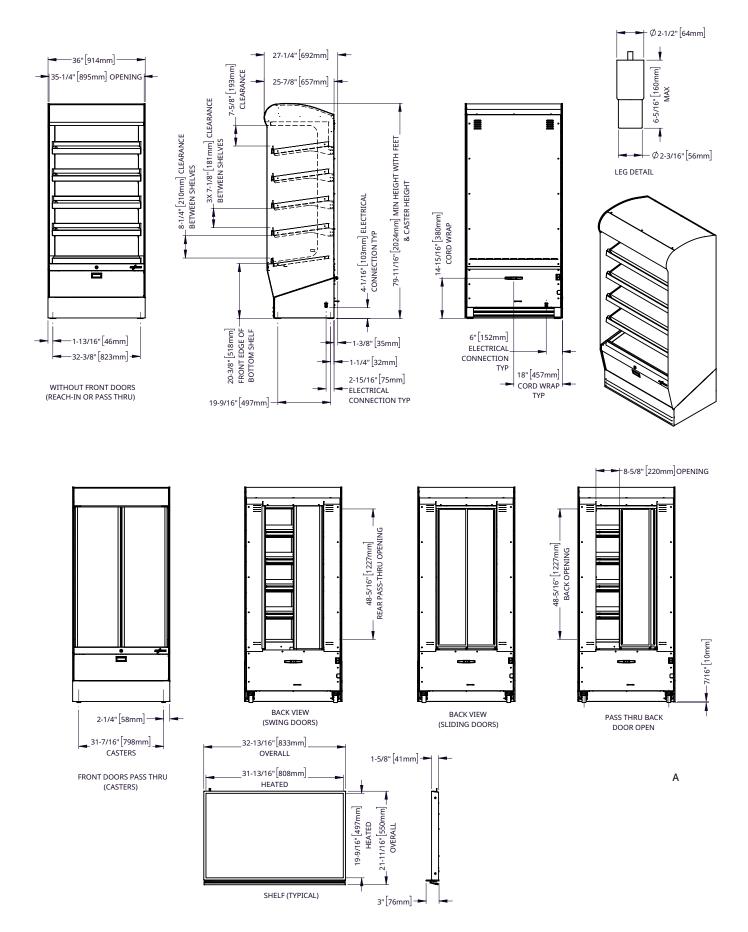


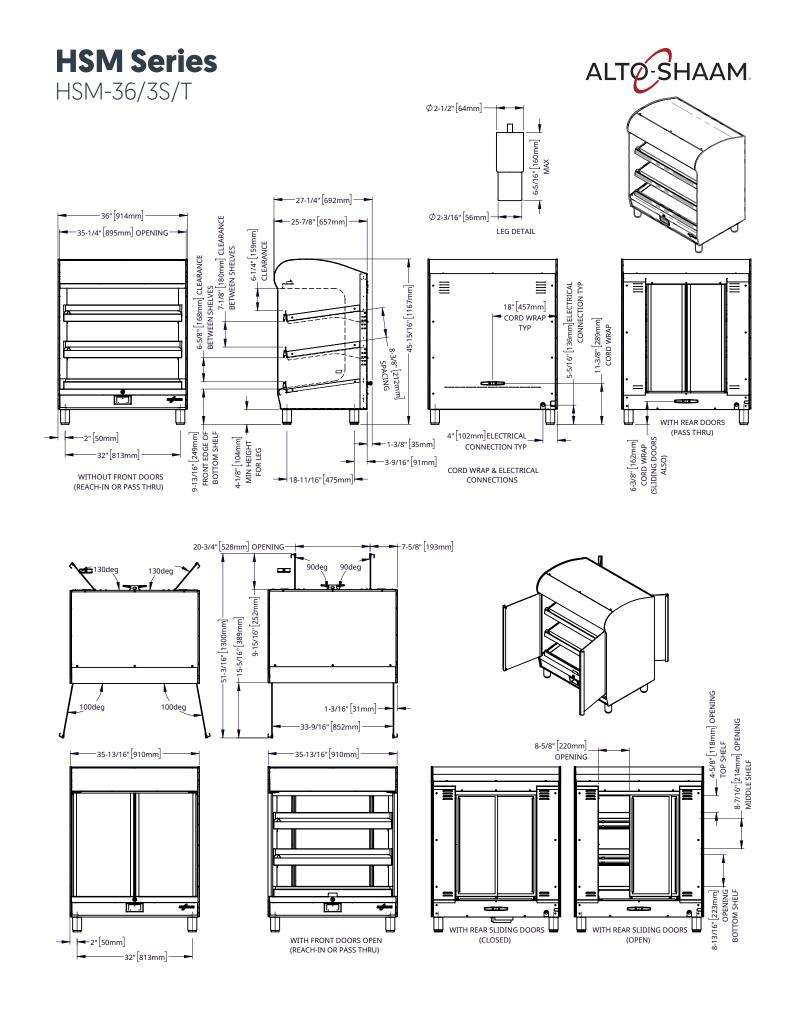
qty





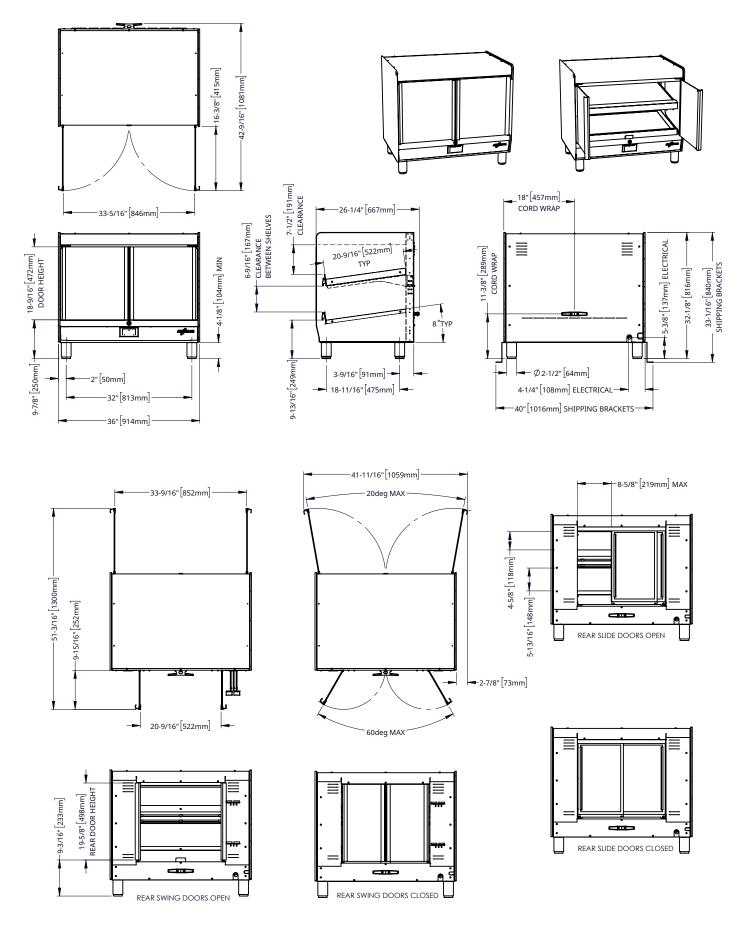






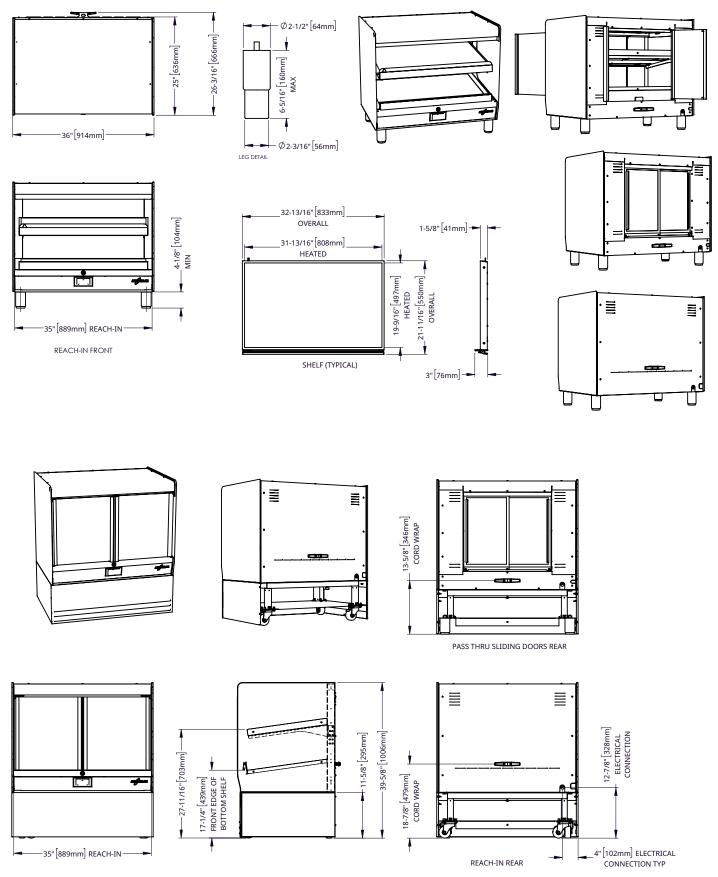
HSM Series HSM-36/2S/T/F





HSM Series HSM-36/2S/T/F





REACH-IN FRONT DOORS DECORATIVE BASE

# HSM Series HSM-36



#### **Dimensions**

Model

Exterior (H x W x D) HSM-36/2S/T 35-7/8" x 36" x 27-1/4" (910mm x 914mm x 692mm) HSM-36/2S/T/F HSM-36/3S/T

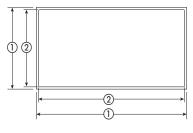
HSM-36/5S/T 82-1/16" x 36" x 27-1/4" (2084mm x 914mm x 692mm) Ship Dimensions (L x W x H)\*

HSM-36/2S/T HSM-36/2S/T/F HSM-36/3S/T HSM-36/5S/T

### 32-1/8" x 36" x 26-1/4" [816mm x 914mm x 667mm] 54" x 36" x 27-1/4" (1372mm x 914mm x 692mm)

56" x 45" x 64-1/2" (1422mm x 1143mm x 1638mm) 56" x 45" x 64-1/2" (1422mm x 1143mm x 1638mm) 56" x 45" x 64-1/2" (1422mm x 1143mm x 1638mm) 56" x 45" x 87" (1422mm x 1143mm x 2210mm) \*Domestic ground shipping information. Contact factory for export weight and dimensions.

Net Weight
224 lb [102 kg]
224 lb (102 kg)
311 lb (141 kg)
496 lb (225 kg)
Ship Weight*
372 lb [169 kg]
372 lb [169 kg]
462 lb (210 kg)
590 lb (268 kg)



Shelf Dimensions (W x D) (1) = Overall (2) = Heated Surface

(1) 32-7/8" x 20-1/2" (835mm x 521mm) (2) 31-7/8" x 19-1/2" [810mm x 495mm]



ELECTRIC

#### Rear: 4" (102mm)

Recommended: 18" [457mm] for service access. Charges in connection with inadequate service access is not covered under warranty.

HSM-36/2S/T(/F)	V	Ph	Hz	Awg	IEC	А	Breaker (A)	kW	Plug Configuration Option	IS
120V	120	1	60	12	_	13.2	15	1.59	6' Cord NEMA 5-15P (USA) 6' Cord NEMA 6-20P 9' Cord, no plug	
208-240V	208	1	60	12	_	5.8	15	1.2	9' Cord NEMA 6-15P 6-15	6-15P) 6-20P
	240	1	60	12	_	6.7	15	1.6	9' Cord NEMA 6-20P 9' Cord, no plug	

Electrical connections must meet all applicable federal, state, and local codes. Dedicated circuit required.

HSM-36/3S/T	V	Ph	Hz	Awg	IEC	А	Breaker (A)	kW	Plug Configuration Options
208-240V	208	1	50/60	10	—	8.8	15	1.8	9' Cord NEMA 6-15P 6-15P - 6-20P - 1)
	240	1	50/60	10		10.0	15	2.4	9' Cord NEMA 6-20P 9' Cord, no plug

Electrical connections must meet all applicable federal, state, and local codes. Dedicated circuit required.

HSM-36/5S/T	V	Ph	Hz	Awg	IEC	А	Breaker (A)	kW	Plug Configuration Options
208-240V	208	1	50/60	8	—	14.6	25	3.0	9' Cord NEMA 6-15P 6-15P - 6-20P - 1
	240	1	50/60	8	_	16.7	25	4.0	9' Cord NEMA 6-20P 9' Cord, no plug

Electrical connections must meet all applicable federal, state, and local codes. Dedicated circuit required.

**CONTACT US** 

W164 N9221 Water Street | Menomonee Falls, Wisconsin 53051 | U.S.A. Phone: 262.251.3800 | 800.558.8744 U.S.A./Canada | Fax: 262.251.7067 | alto-shaam.com