BEVERAGE-AIR

Project:	AIA#
Item:	
Location:	SIS#
Approved:	

CHEF BASE FREEZER

WTFCS36HC Two Drawer With Extended Top Chef Base Hydrocarbon Series



MODEL: WTFCS36HC-48

7 Year Parts/Labor Warranty 7 Year Compressor Warranty

CABINET CONSTRUCTION

- Stainless steel front, sides, drawers and grille (galvanized back & bottom)
- Interior liner is made of corrosion resistant aluminum
- 48" Extended top has full marine edge to prevent spills from dripping over sides
- Full electronic control
- Top weight capacity 1000 lbs
- One-piece, snap-in magnetic drawer gasket
- 12-Gauge stainless steel drawer slides with Delrin® rollers rated at 275 lbs
- Lifetime warranty on all drawers and slides
- Heavy duty, fire-proof, insulated 16 gauge top
- No heat shield required (must adhere to proper clearance per owners manual)
- Accommodates 6" deep full size food service pans (not included)
- Self-closing drawer feature
- Compressor available on left or right, specify at time of unit order
- 3" Casters, 2 with brakes standard

OPTIONS & ACCESSORIES

- Stainless steel interior
- Additional pan supports
- 6" Adjustable legs, 6" seismic legs
- 6" Casters
- Gasket guards
- Remote option* (refrigerant must be specified at time of order, see note on back on page)

REFRIGERATION SYSTEM

- Uses environmentally friendly, energy efficient R290 refrigerant, and meets all regulatory requirements for CARB, SNAP, DOE & more
- Adaptive defrost
- Non-electric defrost with hot gas condensate evaporation
- Freezer capable of maintaining product temperature of -10°F



Please verify qualifying units by visiting: www.energystar.gov/cfs

3779 Champion Blvd., Winston-Salem, NC 27105 1-888-845-9800 Fax: 1-336-245-6453 Beverage-Air.com Sales@bevair.com




BEVERAGE-AIR.

MODEL	WTFCS36HC-48	
EXTERNAL DIMENSIONAL DATA		
Width Overall	48"	
Depth Overall (with handle & bumper)	34 ¾"	
Height Overall (with casters)	24 ¾"	
No. of Drawers / Pans	2 / 4 Full size	
Depth with Drawers Extended	61 ¾"	
Drawer Openings	(2) 22 ½" x 6 ½"	
INTERNAL DIMENSIONAL DATA		
NET Capacity (cubic ft.)	5.64	
Internal Width Overall (in)	22 7/8"	
Internal Depth Overall (in)	26"	
Internal Height Overall (in)	16 ³⁄s"	
ELECTRICAL DATA		
Full Load Amperes	4.5	
REFRIGERATION DATA		
Horsepower	1/2	
Capacity (BTU/Hr)	1268	
Heat Rejection (BTU/Hr)	1902	
Charge (lbs/grams/ounces)	0.221 / 100 / 3.54	
WEIGHT DATA		
Gross Weight - Crated	350 lbs	
Height - Crated	27"	
Width - Crated	42"	
Depth - Crated	43"	

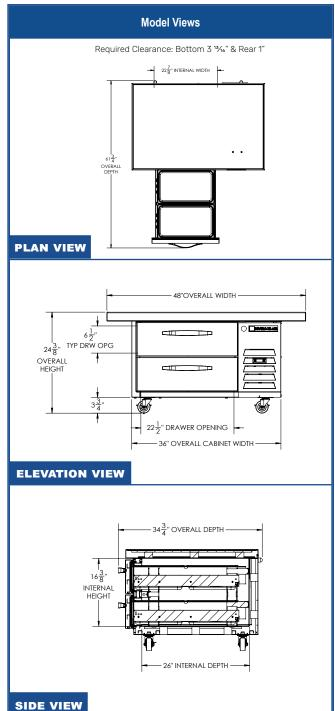
*NOTE: Remote units are field wired and come with 6" legs. Refrigerant must be specified at time of order.

We reserve the right to change specifications and product design without notice. Such revisions do not entitle the buyer to corresponding changes, improvements, additions or replacements for previously purchased equipment. Dimensional tolerances +/- 1/4^{*}. Metric dimensions (MM).

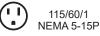


(Per drawer)

Chef Base Freezer with Extended Top Model: WTFCS36HC-48



ELECTRICAL CONNECTION



Unit pre-wired at factory and include 8' long cord and plug set.



