

CHROMATOGRAPHY REFRIGERATOR SWING DOORS

Project Name:_

Project Location:

Model #:_ ___ Quantity: ____

Available Warehouse:_

LAB Series Model: EMGR24C





Refrigeration System

Bottom mounted, self-contained and fully detachable Blizzard R290 condensing unit uses environmentally friendly, EPA-compliant R290 refrigerant with zero (0) Ozone Depletion Potential (ODP) and three (3) Global Warming Potential (GWP). Blizzard R290 is easily replaceable and requires no on-site brazing.

- Electronically commutated (ECM) fan motors achieve rapid cooling with less energy consumption.
- Full-length air duct ensures optimal cold air distribution.
- Air circulation guard keeps floor vents from obstruction.
- Time-initiated and temperature-terminated auto defrost cycle for seamless operation. Large capacity, corrosion-resistant condenser and evaporator coils.
- Self-maintaining, energy-efficient condensate drain pan requires no external drains or electric heaters.

High performance, auto-reverse condenser fan motor supports compressor ventilation and condenser coil cleaning.

· Pre-wired and ready to plug, 115V/60Hz/1Ph, NEMA 5-15P.

Cabinet Construction

- Heavy duty white coated steel interior / exterior.
 Open spaced interior with no walls between compartments.
- Stainless steel floor interior has rounded corners and detachable drain plug for ease of cleaning.
- 2.5" thick high density polyurethane insulation.
- · Four height adjustable screw legs.

Lighting

· Shielded LED bar lighting with on/off switch provides bright, high color illumination at lower heat output.

Doors

- · Low emissivity double glass panes reflect UV rays for efficient cooling.
- · Black PVC door frames.
- · Self-closing with adjustable torsion system for a positive seal.
- Snap-in magnetic door gasket make cleaning and replacement an easy process.
- High strength, die-cast door handles.

Shelving

- · Four epoxy coated, steel wire shelves with airflow guard per section.
- Height adjustable stainless steel clips.

Chromatography Features

· Two access ports (one on each side wall) for running lines or cords. Includes heavy duty covers with lockable tabs.

 Duplex GFCI electrical outlet inside cabinet interior provides power for stirring devices and other equipment. Includes water proof cover.

Temperature Control

- Multi-function digital controller with easy to read LED display.
 Factory preset temperature, 35°F. Temperature setting range from 33°F to 54°F.
- Audible overheat protection alarm for compressor and condenser coil.

Options

- · Additional shelving.
- 5" or 3" swivel casters with locks on front set.
 3.5" 6" height-adjustable and interchangeable legs.
 NAMA certified, NSF compliant Health Timer Lock



Please visit our website for updated Energy Efficiency	information
--	-------------

Ref/	Doors	Capacity Shelve	Shelves	Refrigerant	HP Power	HD	Power	Amps	er Amns	Crated	Ext	erior Dimensi	ons
Frz/Dual	Dooro	Cu. Ft.	Chicites	nonigorant		V-Hz-Ph	Ampo	Weight	L	D	H*		
REF	1	25	4	R-290	1/3	115-60-1	2.5	334 lbs (151kg)	28.375" (721mm)	32" (813mm)	80.125" (2035mm)		

(†) Based on evaporating temperature of 23°F (-5°C) & condensing temperature of 131°F (55°C). (►) Product capacity is calculated based on standard industry figures. (↔) Reference plan view for clarification on caster/unit height. If dimensions and capacity are critical, please contact Everest Refrigeration. Blizzard R290 replacement is at the sole discretion of Everest Refrigeration. Specifications subject to change without notice.



CHROMATOGRAPHY REFRIGERATOR

SWING DOORS

LAB Series Model: EMGR24C

DIMENSIONAL DATA

	L	28.375" (721mm)
External Dimensions	D	32" (813mm)
	H*	80.125" (2035mm)
Crated Weight		334 lbs. (151kg)
Doors/Drawers/Lids		1
Max Weight Support (LBS)	-
STORAGE DATA		
Net Capacity Cu. Ft. 🏲		25
Shelves		4
Barrels		-
20 oz. Bottles		-
12 oz. Bottles		-
12 oz. Cans		-
8" Mugs		-
# of Pans (Top)		-
# of Pans (Drawer)		-
Dividers		-
Trays		-

ELECTRICAL DATA

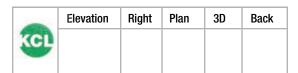
Voltage	115-60-1
Full Load Amperage	2.5A
Feed Wires with Ground	3
Cord Length	9ft
NEMA Plug Type	I NEMA 5-15P

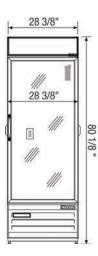
REFRIGERATION DATA

Compressor Mounting	Bottom
Refrigerant	R-290
Compressor HP	1/3
BTU/HR [†]	2311

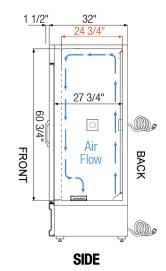
KEY

	D L H FD SD GD	Door Lid Half Door Full Door Solid Door Glass Door	R REF F FRZ DUAL DR	Refrigerator Refrigerator Freezer Freezer REF/FRZ Combo Drawer	
--	-------------------------------	---	------------------------------------	---	--

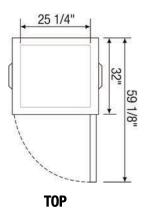




PLAN VIEW







ACCESSORIES & OPTIONS

Part Number	Description
Additional Shelving	Contact Everest Refrigeration for more information.
AJL03-00	Interchangeable Leg for Caster (Optional)
CASA3-01	3" Overall Height Caster Assembly - (2) Front (2) Rear
CASA5-01	5" Overall Height Caster Assembly - (2) Front (2) Rear
HL01-00*	Health timer lock for single door
HLK01-00*	Health timer lock key (remote controller)

(†)Based on evaporating temperature of 23°F (-5°C) & condensing temperature of 131°F (55°C). (►) Product capacity is calculated based on standard industry figures. (↔) Reference plan view for clarification on caster/unit height. If dimensions and capacity are critical, please contact Everest Refrigeration. Blizzard R290 replacement is at the sole discretion of Everest Refrigeration. Specifications subject to change without notice.

VER. 4/18/2023

T. (310) 323-6586