

EHDI Series I Compartment Sinks Heavy Duty



Special Features:

- Commercial Heavy Duty 1 Compartment Sink
- ✓ 16-Gauge Type 304 Stainless Steel Construction
- ✓ One Large 18" x 18" to 24" x 24" Sink Bowl
- ✓ 9-3/4" Backsplash
- ✓ 16 Gauge 1-5/8" Diameter Stainless Steel Legs
- All Seams Welded & Polished, No Burrs or Sharp Edges
- ✓ Stainless Steel Adjustable Feet
- ✓ 20 Gauge Stainless Steel Leg Bracings
- NSF Listed

About Empura Heavy Duty 1 Compartment Sinks:

Empura 1 Compartment sinks make great economical sense when looking to update, or expand your existing dish washing station. Made with sturdy 16 gauge stainless steel and available with & without drainboards, they fit almost any kitchen layout. These sinks stand on stainless steel legs with adjustable stainless steel feet at a total height of 44.25". Empura compartment sinks are the sturdy workhorses that your kitchen staff can rely on to provide unwavering dependability for washing almost any cookware, kitchen tool, or even pieces of kitchen equipment.

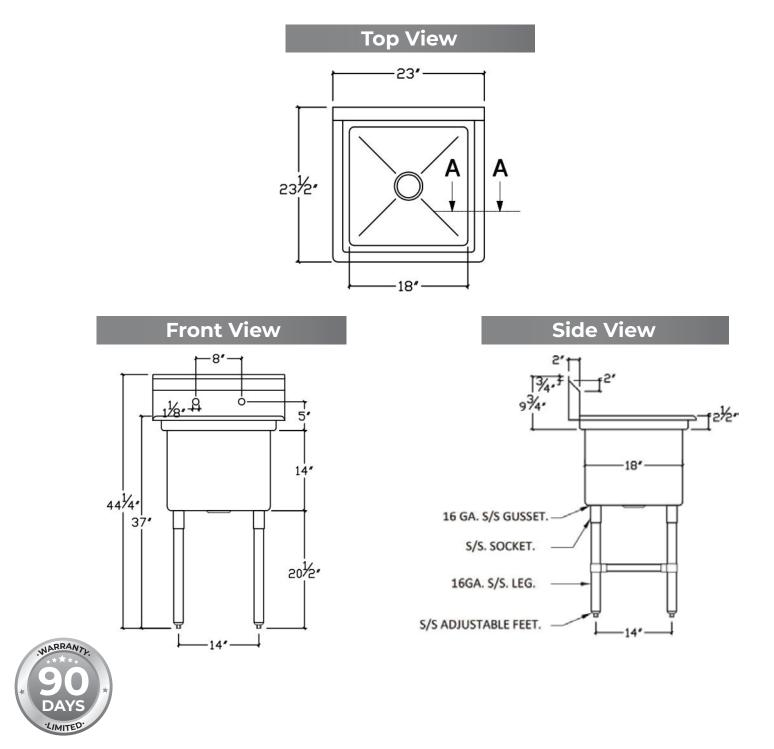
Model #	EHD11818	EHD11818L18	EHD11818R18	EHD11818LR18	EHD12424	EHD12424L24	EHD12424R24	EHD12424LR24
Sink Bowl Number	1	1	1	1	1	1	1	1
Drain Board	0	1 - LEFT	1 - RIGHT	1-LEFT/1-RIGHT	0	1 - LEFT	1 - RIGHT	1-LEFT/1-RIGHT
Drain Board Length	N/A	18"	18"	18"	N/A	24"	24"	24"
Overall Depth	23.5"	23.5"	23.5"	23.5"	29.5"	29.5"	29.5"	29.5"
Overall Width	23"	38.5"	38.5"	54"	29"	50.5"	50.5"	72"
Overall Height	44.25"	44.25"	44.25"	44.25"	44.25"	44.25"	44.25"	44.25"
Stainless Gauge / Type	16G / 304							
Leg Height	20.5"	20.5"	20.5"	20.5"	20.5"	20.5"	20.5"	20.5"
Leg & Foot Material	Stainless Steel							
Leg Material Gauge	16	16	16	16	16	16	16	16
Foot Style	Adjustable							
Backsplash Height	9-3/4"	9-3/4"	9-3/4"	9-3/4"	9-3/4"	9-3/4"	9-3/4"	9-3/4"
Bowl Length	18"	18"	18"	18"	24"	24"	24"	24"
Bowl Width	18"	18"	18"	18"	24"	24"	24"	24"
Bowl Depth	74"	74"	74"	14"	74"	14"	14"	14"
Drain Basket	3.5" Included							
Grade	Heavy Duty							
Weight	33.93 lb	46.7 lb	46.7 lb	58.78 lb	47.12 lb	68.35 lb	51.84 lb	67.2 lb

TECHNICAL SPECS



EHD1 Series 1 Compartment Sinks

EHD11818



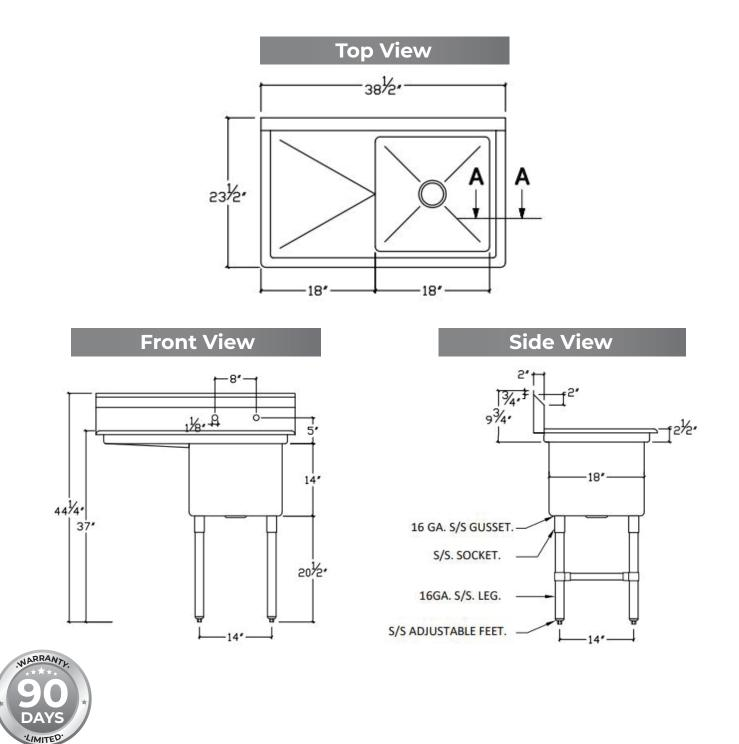
Intended For Commercial Use Only. Empura assumes no liability for component failure, factory defects or any other damages for units installed in non-commercial foodservice or residential applications.







EHD11818L18 -



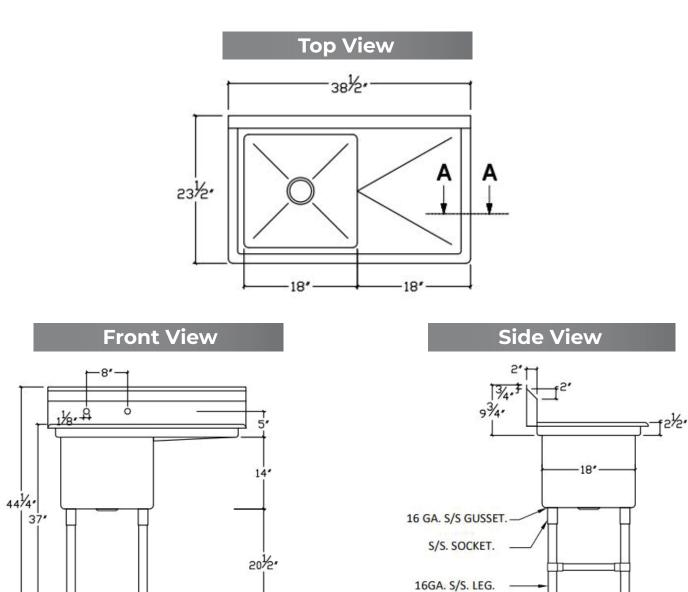
Intended For Commercial Use Only. Empura assumes no liability for component failure, factory defects or any other damages for units installed in non-commercial foodservice or residential applications.







EHD11818R18



NARRANTY. * 900 DAYS ZIMITED.

Intended For Commercial Use Only. Empura assumes no liability for component failure, factory defects or any other damages for units installed in non-commercial foodservice or residential applications.

-14"

Attention CA Residents: This product can expose you to chemicals including lead, which are known to the State of California to cause cancer, birth defects, or other reproductive harm. For more information, go to www.p65warnings.ca.gov.

-14*

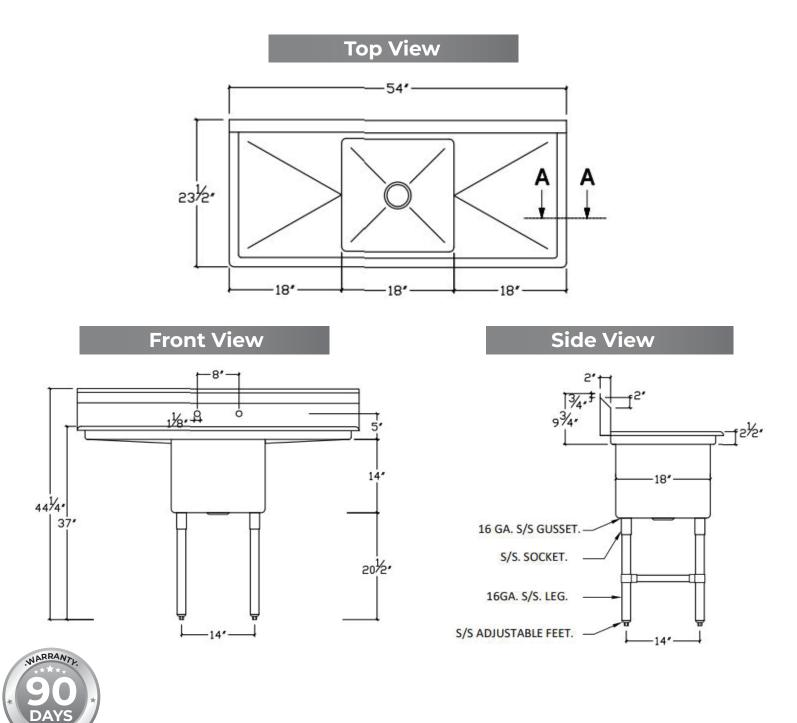
S/S ADJUSTABLE FEET.







EHD11818LR18



Intended For Commercial Use Only. Empura assumes no liability for component failure, factory defects or any other damages for units installed in non-commercial foodservice or residential applications.

Attention CA Residents: This product can expose you to chemicals including lead, which are known to the State of California to cause cancer, birth defects, or other reproductive harm. For more information, go to www.p65warnings.ca.gov.

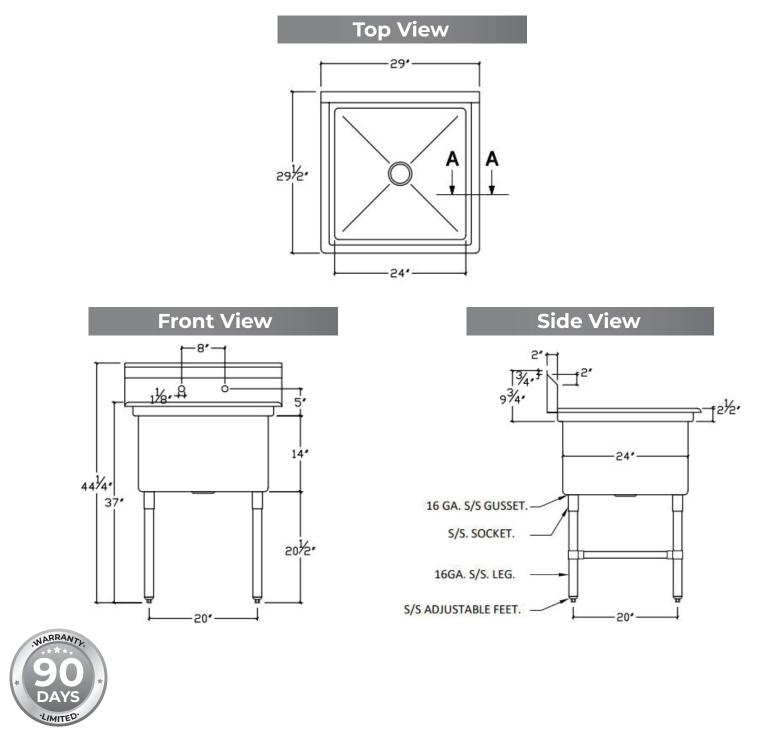
Empura

LIMITED





EHD12424



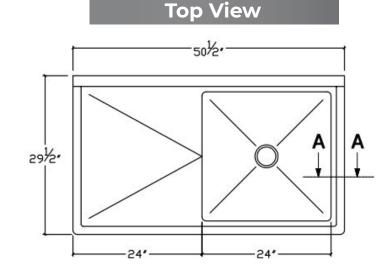
Intended For Commercial Use Only. Empura assumes no liability for component failure, factory defects or any other damages for units installed in non-commercial foodservice or residential applications.



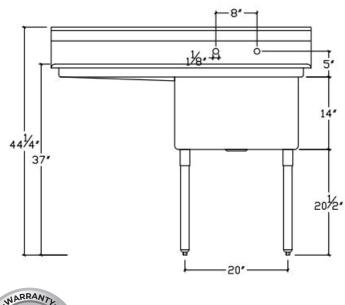


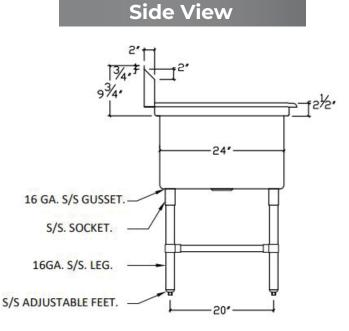


EHD12424L24



Front View





NARRANZZ. * 900 DAYS ZIMITED.

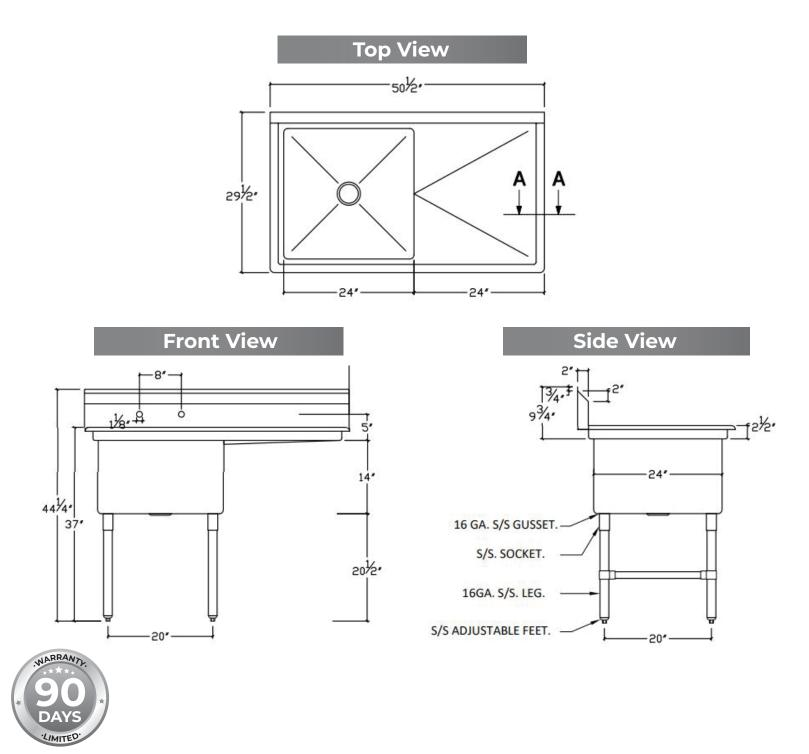
Intended For Commercial Use Only. Empura assumes no liability for component failure, factory defects or any other damages for units installed in non-commercial foodservice or residential applications.







EHD12424R24



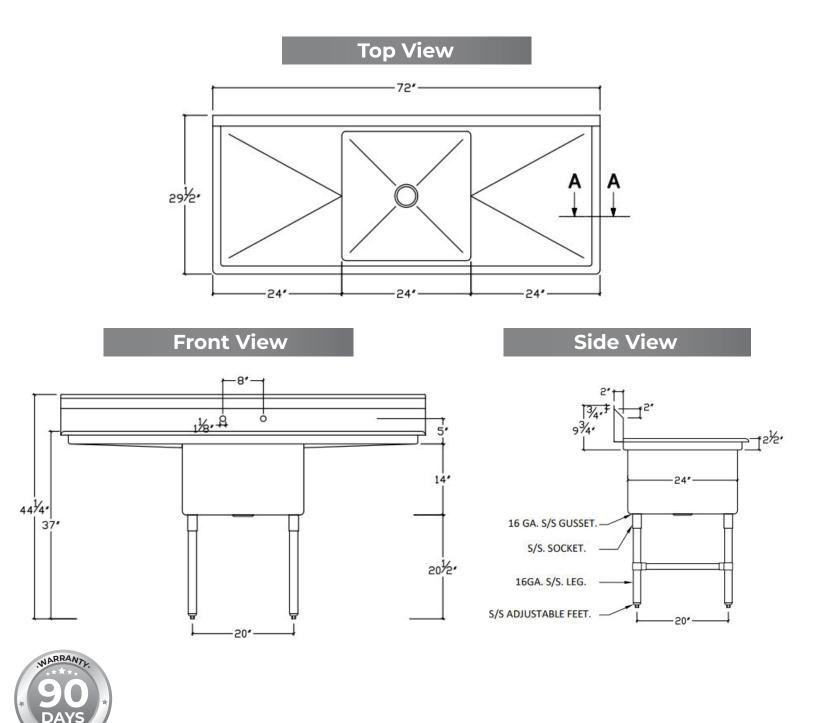
Intended For Commercial Use Only. Empura assumes no liability for component failure, factory defects or any other damages for units installed in non-commercial foodservice or residential applications.







EHD12424LR24



Intended For Commercial Use Only. Empura assumes no liability for component failure, factory defects or any other damages for units installed in non-commercial foodservice or residential applications.

Attention CA Residents: This product can expose you to chemicals including lead, which are known to the State of California to cause cancer, birth defects, or other reproductive harm. For more information, go to www.p65warnings.ca.gov.



LIMITED

