





Toll Free Phone: 1-800-346-3246

Local Phone: (303) 761-1615

E-mail: sales@kloppenberg.com

www.kloppenberg.com

Ice Storage Dispenser

Model Number

DISP-500

FEATURES

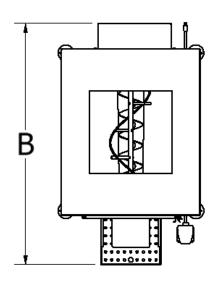
- Standard Features—Foot pedal activated ice dispensing
- IBU Options— timed agitation. timed dispensing (push button dispensing in place of foot pedal), bag blower and wicket assembly
- Seamless polyethylene liner with coved corners
- 1 ½" foamed in-place polyurethane insulation
- Fully welded stainless steel augers and agitators
- 1/2 HP motor(s) with torque overload and recovery
- 110 volt, single phase, 15 amp power 50/60 hz
- · Adjustable bag shelf
- Adjustable flanged feet
- · Factory installed drain
- Welded base frame
- Not to be used with softer ice such as Flake, Nugget or Chewblet Ice

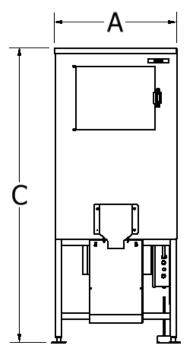
APPLICATIONS

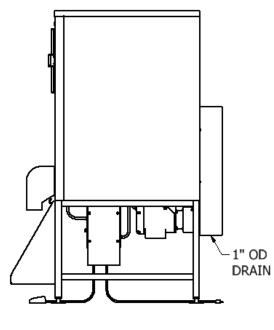
- Convenience Store
- Grocery Store
- Liquor Store
- Marina

Model Number DISP-500

Ice Storage Dispenser







TOP VIEW

FRONT VIEW

SIDE VIEW

Model Number	Capacity Ibs (kg)	A-Width in (mm)	B-Depth* in (mm)	C-Height in (mm)	Minimum Door Clearance in (mm)	Ship Weight Ibs (kg)
DISP-500	647 (294)	30 (762)	52.5 (1,334)	71 (1,803)	30 (762)	570 (259)

^{*}Depth includes 16.5" for the electrical components, ice chute, & bag shelf

OPTIONS:

- Stainless steel liner
- Fully welded stainless steel liner (coved corners)
- Power Conversion

AVAILABLE ACCESSORIES:

- Scoops
- Totes
- Carts

Email: sales@kloppenberg.com

Please send all PO's to purchaseorders@kloppenberg.com