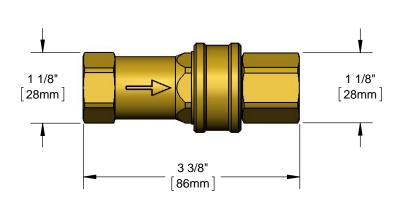


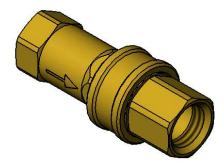


Architect/Engineering Specifications:

2-Piece quick disconnect, 1/2" NPT. Certified to ANSI Z21.41 / CSA 6.9 and NSF 2.

Job Name	
Model Specified	Quantity
Variations Specified	
Date	



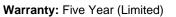


Features & Benefits:

- 2-Piece quick disconnect
- 1/2" NPT female freespin inlet
- 1/2" NPT female freespin outlet
- Provides efficient, full gas flow
- Quick-disconnect socket acts as shut-off valve when the plug and socket are disconnected
- Material: Brass socket & plug

Product Compliance:

- ANSI Z21.41 / CSA 6.9
- NSF 2
- NFPA 54



Performance Data:

- Pressure: 0.5 psi max
- Temperature: 350 °F max w/ Fusible Link Thermal Shut-off
- Flow Rate: 99,600 BTU/HR min (Tested at 1000 BTU/HR, SG=0.64, Pressure Drop=0.3" Water Column)
- Quick Disconnect on Various Size and Length Connectors (Tested at 1000 BTU/HR, SG=0.64, Pressure Drop=0.5" Water Column)

Model S	Size	Connector Length				
	0.20	24"	36"	48"	60"	72"
AG-5C	1/2"	85,000	75,000	70,000	65,000	55,000





• 2 Saddleback Cove • Travelers Rest, SC 29690 Ph 800-476-4103 • Fax 864-834-3518 • Simi Valley, CA • Ph 800-423-0150 • www.tsbrass.com

Date: 07/24/15



