

EWT Series Economy Work Tables 24" Depth With Backsplash



Special Features:

- Economy Grade Work Tables
- ✓ Work Area: Stainless Flat Top 4ft² 16ft²
- ✓ Sturdy 18-Gauge 430 Stainless Steel Work Area
- ✓ High Loading Capacity for Work Area & Undershelf
- ✓ Undershelf Material: 18-Gauge Galvanized Steel
- ✓ 2" Backsplash
- ✓ Galvanized Steel Hat Channel
- ✓ Galvanized Steel Legs With 1-5/8" Diameter
- ✔ Plastic Adjustable Bullet Feet

About Empura Economy Work Tables:

Empura work tables are an economical choice when looking to update, or expand your existing working and storage area. The heavy duty 18 gauge 430 stainless steel and 18 gauge galvanized construction, strong undershelf, easily adjustable feet, 1-5/8" diameter legs, and 2" backsplash makes these work tables the sturdy and dependable workhorse models that kitchen staff can rely on to provide unwavering stability and support for whatever task they need to accomplish.

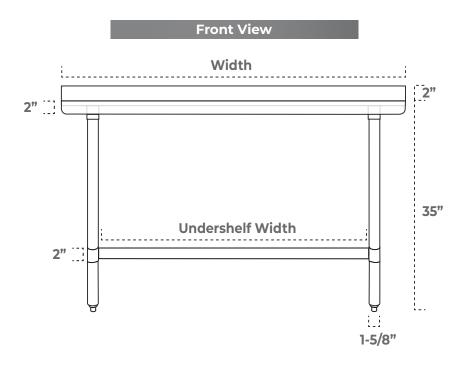
TECHNICAL SPECS

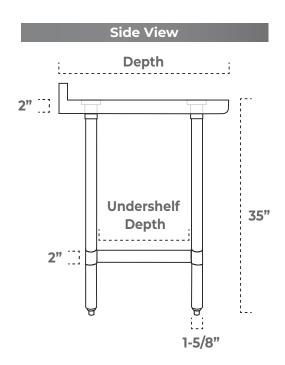
Model #	EWT2B2424	EWT2B2430	EWT2B2436	EWT2B2448	EWT2B2460	EWT2B2472	EWT2B2496
Overall Width	24"	30"	36"	48"	60"	72"	96"
Overall Depth	24"	24"	24"	24"	24"	24"	24"
Overall Height	35"	35"	35"	35"	35"	35"	35"
Leg Diameter	1-5/8"	1-5/8"	1-5/8"	1-5/8"	1-5/8"	1-5/8"	1-5/8"
Undershelf Width	18"	24"	30"	42"	54"	66"	90"
Undershelf Depth	18"	18"	18"	18"	18"	18"	18"
Shelf Thickness	2"	2"	2"	2"	2"	2"	2"
Backsplash Height	2"	2"	2"	2"	2"	2"	2"
Top Shelf Loading Capacity	400 lb.	400 lb.	430 lb.	460 lb.	480 lb.	500 lb.	650 lb.
Undershelf Loading Capacity	300 lb.	300 lb.	320 lb.	340 lb.	360 lb.	380 lb.	450 lb.
Shipping Weight	36.3 lb.	43.12 lb.	47.74 lb.	57.2 lb.	68.64 lb.	78.1 lb.	103.4 lb.
Top Shelf Material	430 SS						
Top Shelf Gauge	18 G						
Undershelf Material	Galvanized Steel						
Undershelf Gauge	18 G						
Hat Channel Material	Galvanized Steel						
Leg Material	Galvanized Steel						
Foot Material	Plastic						



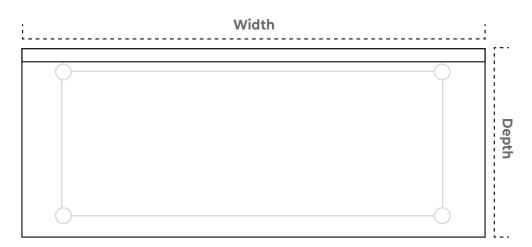
EWT Series Work Tables

UNIT VIEW





Top View





Intended For Commercial Use Only. Empura assumes no liability for component failure, factory defects or any other damages for units installed in non-commercial foodservice or residential applications.

Attention CA Residents: This product can expose you to chemicals including lead, which are known to the State of California to cause cancer, birth defects, or other reproductive harm. For more information, go to www.p65warnings.ca.gov.