

Item #_ Qty # _____ Model # Project #

JUKERE







GAS CHEESE- MODEL	DIMENSION			
	Width	Depth	Height	
DCSB36	36 in	18 in	17 7/16 in	



PARTS &



PRODUCT DESCRIPTION



Heavy gauge insulated body



All Stainless steel front, sides and top.



Gas powered infrared burner with 35.000 BTU.



Comes in Natural gas, adjustable to LP



Grid rack assembly rolls out for ease of loading and unloading



Large capacity crumb catcher.



Broiler grid can be easily removed for cleaning



Wall mount and range mount kit.

(3) Three position rack adjustments.



HIGH QUALITY STAINLESS STEEL & **ROBUST DESIGN**



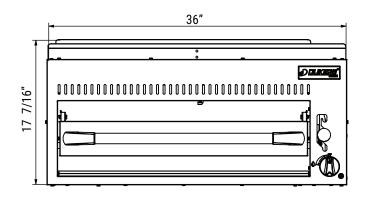
Los Angeles | San Francisco | Dallas Houston | Florida | Chicago | New Jersey 1-800-931-8628

(a) info@dukersusa.com www.DukersUSA.com

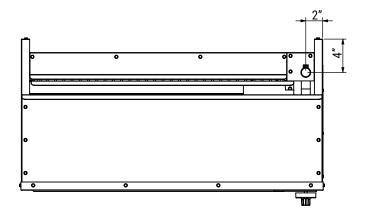
DETAILS & SPECIFICATIONS

GAS SALAMANDER DCSB36

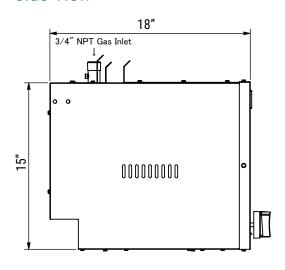
Front View



Top View



Side View



DCSB36

GAS SOURCE NG/LGP
WORK AREA 11.81x23.62in
SINGLE BURNER 35000 BTU/H
GAS PRESSURE NG: 5 "WC
LPG: 10 "WC
EXTERIOR FINISH Stainless steel







Model	Packaging Dimensions (inches)			Net Weight	Ship Weight
Wiodei	W	D	Н	(lbs)	(lbs)
DCSB36	42"	24 3/4"	23 3/8"	117	163

