

PROJECT:		
ITEM #		QTY:
MODEL#		·
AIA #	SIS #	

PASS-THRU GLASS HALF-DOOR WARMING CABINET

HS-1D-1-PT-HG



EXCLUSIVE WARRANTY

- 7 Year Parts & Labor Warranty
- Exclusive 2 Year Warranty On Magnetic Door Gaskets
- Lifetime Warranty On Handles & Hinges (parts only)







CABINET CONSTRUCTION

- · Stainless Steel Exterior And Interior
- Glass Half-Door
- Heavy Duty Cam Lift Hinges With 120 Stay-Open Feature
- · LED On/Off Selection Within Controller
- · Heavy-Duty Cylinder Locks
- · Adjustable Door Wiper Gaskets
- · One Piece, Snap-In Magnetic Door Gaskets
- Low Profile Vertical Door Handles
- Hinged Front Shroud
- · Energy Saving Thermal Breaker
- · Stainless Steel Breaker Caps
- · 3 Silver Freeze Wire Shelves
- 6" High Adjustable Stainless Steel Legs
- · 8' Cord And Plug (see electrical data for details)

FEATURES

- Full Electronic Control With Touchpoint Interface
- Adjustable Electronic Temp Control From 80°F To 180°F
- · Built-In, Adjustable Humidity Control Vent
- · Safety Shielded Strip Type Heating Elements
- Externally Mounted Blower Maintains Even Temperatures
- Manager's Lockout Feature



Please Verify Qualifying Units By Visiting: www.energystar.gov/cfs

OPTIONS & ACCESSORIES

- · Stainless Steel Back And Shroud
- · Stainless Steel Kick Plate
- Ultra Glass Half-Door (as shown above)
- · Additional Shelves

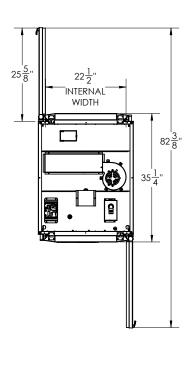
- Tray Slides (type A & A/C)
- Door Swing Orientation (at time of order)
- 6" Seismic Legs
- 3" Or 6" Casters

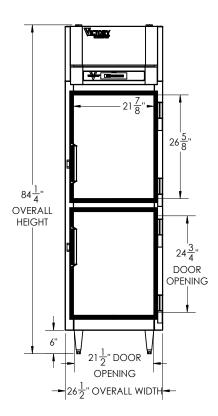
3779 Champion Blvd, Winston-Salem, NC 27105 ph: (888) 845-9800 | fax: (800) 253-5168

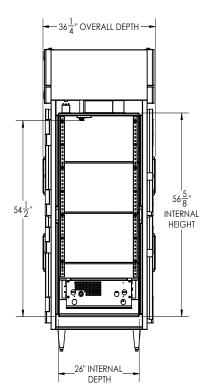


HS-1D-1-PT-HG









We reserve the right to change specifications and product design without notice. Such revisions do not entitle the buyer to corresponding changes, improvements, $additions\ or\ replacements\ for\ previously\ purchased\ equipment.\ Dimensional\ tolerances\ +/-\ 1/4".\ Metric\ dimensions\ (MM)$

12" Top clearance is required

CHARACTERISTICS		ELECTRICAL DATA		SHIPPING DETAILS	
Net Capacity (cubic ft.)	23.7	Cabinet Voltage	208-240/60/1	Height	88"
Width, Overall (in.)	26 1/2"	Total Amperes	6.8	Width	35"
Depth, Overall (with handle)	36 1/4"	NEMA Plug (8' cord)	6-20P	Depth	48"
Height Overall (6" legs)	84 1/4"	Heater Watts	1500	Crated Weight	537 lbs
Depth, Door Open 90°	82 3/8"				
Door Openings (in.)	21 1/2" × 24 3/4"				
No. Of Doors/Shelves	4/3				

3779 Champion Blvd, Winston-Salem, NC 27105 | ph: (888) 845-9800 | fax: (800) 253-5168

Rev. 7/1/24 Printed in U.S.A.

