

SIX STATION A.D.A. WALL MOUNTED SINK WITH TUBULAR SUPPORTS

WITH/WITHOUT MANUAL FAUCET





Item #: Qty #: Model #: Project #:





"-F" Series Sink Includes All 14 gauge type "304" stainless steel. K-161-LU Gooseneck Faucets 1 5/8" tubular "304" stainless steel wall brackets. with Wrist Handles

FEATURES:

8 1/2" high backsplash.

5" sink bowl depth.

Three stainless steel "Z" brackets supplied each unit.

Three K-6 3 1/2" rear basket drains.

Four tubular stainless steel support brackets that allow full clearance underneath.

Manual Operated: Faucets sold separately.

"-F" Series includes six K-161-LU 6" gooseneck faucets.

CONSTRUCTION:

All TIG welded.

Welded areas blended to match adjacent surfaces and to a satin finish.

Die formed tubular wall brackets.

Stainless steel gussets. **MECHANICAL:**

MATERIAL:

8" O.C. faucet holes punched at each station.

| | | # of Faucets Sink # of Faucets | | Cu. | |
|-----------------|--------|--------------------------------|-----------------------------|----------|-----|
| Model # | Length | Accommodates | Included | Wt. | Ft. |
| FS-WM-120-ADA | 120" | 6 | 0 | 180 lbs. | 42 |
| | | (Faucets Not Included) | | | |
| FS-WM-120-ADA-F | 120" | 6 | 6 | 180 lbs. | 42 |
| | | | (K-161-LU Faucets Included) | | |

Click Here For Install Guide

| Model | MULTI-STATION ACCE | QTY: | ES & REPLACEME | NI PAKIS |
|----------|--|------|----------------|----------|
| K-6 | 3 1/2" Drain (1 1/2" I.P.S.) | | | |
| K-13 | Stainless Steel Soap Dispenser (Wall Mount Only) | | | |
| K-06 | Splash Mount Faucet Mounting Kit | | | |
| K-101 | 8" Swing Spout Splash Mt. Faucet | | | |
| K-160-LU | Splash Mounted 6" Swivel Spout Faucet (8" O.C.) With Wrist Handles | | K-161-LU | K-160 |
| K-411 | Strainer Plate for 3-1/2" Drain | | | |
| K-1118 | Extra H.D. 8" Splash Mounted Faucet | | | |
| K-316-LU | Wrist Handles | | | |
| K-472 | Faucet Hole Revision (Manual Faucet Operated Sinks Only) | | | 100 |
| K-449 | 5" Backsplash Modification (Used When Installing A Mirror Over An Ada Multi-Station Or Service Sink) Mirror Supplied By Others | | K-13 | K-06 |
| K-508 | Special Sizing Charge (Larger Size Cut Down To Smaller Size) | | | |
| TA-19 | Adjustable Stainless Steel Flanged Bullet Foot | | | |

MARNING: Equipment that include faucets on this page may contain a chemical known to the State of California to cause cancer, birth defects or other reproductive harm.



Customer Service Available To Assist You 1-800-645-3166 8:30 am - 7:00 pm E.S.T.

For Orders & Customer Service:

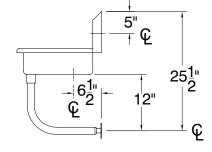
Email: customer@advancetabco.com or Fax: 631-242-6900

For Smart Fabrication™ Quotes: Email: smartfab@advancetabco.com or Fax: 631-586-2933

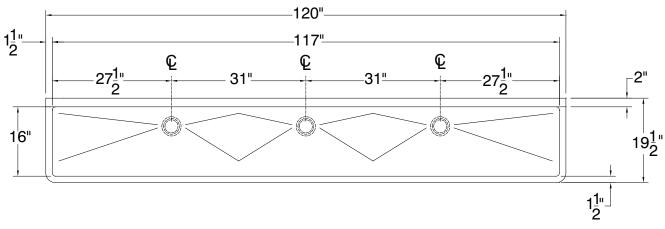
DETAILS and SPECIFICATIONS

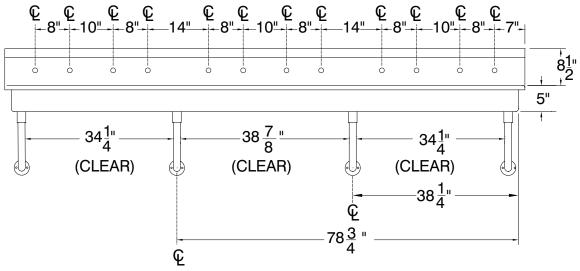
TOL ± .500" FITTINGS SUPPLIED AS SHOWN ALL DIMENSIONS ARE TYPICAL

FS-WM-120-ADA









180 Lbs.

