

PROJECT:		
ITEM #		QTY:
MODEL #		
AIA #	SIS #	

# VICTORY ELITE™ TOP MOUNT PASS-THRU WARMING CABINET

# **VEHSA-1D-PT-SD**



# **EXCLUSIVE WARRANTY**

- 7 Year Parts & Labor Warranty
- Exclusive 2 Year Warranty On Magnetic Door Gaskets
- Lifetime Warranty On Handles & Hinges (parts only)



### **CABINET CONSTRUCTION**

- · Stainless Steel Front, Gray Coated Sides
- Corrosion Resistant Aluminum Interior
- Full Electronic Control
- · Field-Reversible Doors
- · Stainless Steel Breaker Caps
- · Snap-In, Magnetic Door Gaskets
- · Heavy-Duty Cylinder Locks
- · Heavy-Duty Cam Lift Hinges
- · Stay-Open Door Feature For Easy Product Loading
- · Required Clearance Is 12" Top
- 6" Casters
- 8' Cord And Plug

### **FEATURES**

- 3 Heavy-Duty Epoxy Coated Shelves
- · Adjustable Electronic Temp Control From 80°F To 180°F
- · Built-In, Adjustable Humidity Control Vent
- · Safety Shielded Strip Type Heating Elements
- Externally Mounted Blower Maintains Even Temperatures
- · Proximity Door Switch Activates Interior Incandescent Lighting



Please Verify Qualifying Units By Visiting: www.energystar.gov/cfs

## **OPTIONS & ACCESSORIES**

- · Stainless Steel Back
- · Stainless Steel Interior
- Stainless Steel Exterior
- Seismic/Flanged Legs
- Tray Slides
- 6" Legs Or 3" Casters (no charge at time of order)
- Additional Shelves: Heavy Duty Epoxy Coated Chrome Plated Or Stainless Steel

3779 Champion Blvd, Winston-Salem, NC 27105
ph: (888) 845-9800 | fax: (800) 253-5168

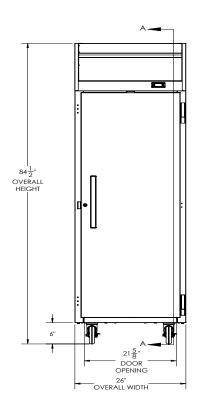
Rev. 7/1/24 Printed in U.S.A.

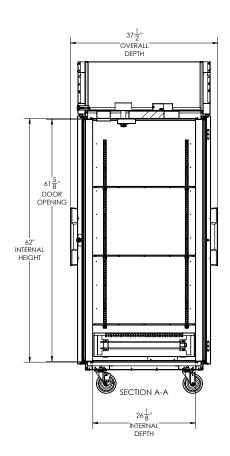
APPROVAL: \_\_\_\_\_ DATE: \_\_\_\_

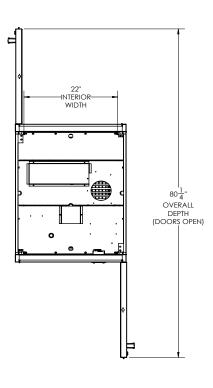


# **VEHSA-1D-PT-SD**









We reserve the right to change specifications and product design without notice. Such revisions do not entitle the buyer to corresponding changes, improvements, additions or replacements for previously purchased equipment. Dimensional tolerances +/- 1/4". Metric dimensions (MM)

#### 12" Top Clearance Is Required

CHARACTERISTICS		ELECTRICAL DATA		SHIPPING DETAILS	
Net Capacity (cubic ft.)	21.17	Cabinet Voltage	208/240/60/1	Height	87"
Width, Overall (in.)	26"	Total Amperes	5.9/6.8	Width	33"
Depth, Overall (with handle)	37 1/2"	NEMA Plug (8' cord)	6-20P	Depth	41"
Height Overall (6" casters)	84 1/2"	Heater Watts	1500	Crated Weight	296 lbs
Depth, Door Open 90°	80 1/4"		,		
Door Openings (in.)	21 5/8" x 61 5/8"				
No. Of Doors/Shelves	2/3				

3779 Champion Blvd, Winston-Salem, NC 27105 | ph: (888) 845-9800 | fax: (800) 253-5168 

Rev. 7/1/24 Printed in U.S.A.

