

PROJECT:		
ITEM#		OTY:
MODEL #		
AIA #	_ SIS #	
ΛΙΛ #	_ 010 #	

SOLID DOOR ROLL-THRU WARMING CABINET

HISA-1D-1-PT



EXCLUSIVE WARRANTY

- 7 Year Parts & Labor Warranty
- Exclusive 2 Year Warranty On Magnetic Door Gaskets
- Lifetime Warranty On Handles & Hinges (parts only)



CABINET CONSTRUCTION

- · Stainless Steel Exterior
- Aluminum Interior
- · Heavy-Duty Cam Hinges
- · Stay-Open Door Feature For Easy Product Loading
- Heavy-Duty 20 Gauge Stainless Steel Door
- · Heavy-Duty Cylinder Lock
- · Stainless Steel Interior Door Liner
- · Adjustable Door Wiper Gasket
- · One-Piece, Snap-In Magnetic Door Gasket
- · Low Profile Vertical Door Handle
- · Hinged Front Shroud
- · Stainless Steel Breaker Caps
- Accepts Carts: 26 1/2"W x 29"D x 65"H (cart not included)
- 8' Cord And Plug (see electrical data for details)

FEATURES

- · Full Electronic Control With Touchpoint Interface
- Adjustable Electronic Temp Control from 80°F To 180°F
- · Built-In, Adjustable Humidity Control Vent
- · Safety Shielded Strip Type Heating Elements
- Externally Mounted Blower Maintains Even Temperatures



Please Verify Qualifying Units By Visiting: www.energystar.gov/cfs

· Correctional Package



OPTIONS & ACCESSORIES

· Stainless Steel Back And Shroud

· Exterior Door Laminate

- Door Swing Orientation (at time of order)
- Glass Door

3779 Champion Blvd, Winston-Salem, NC 27105 ph: (888) 845-9800 | fax: (800) 253-5168

Sales@VictoryRefrigeration.com VictoryRefrigeration.com

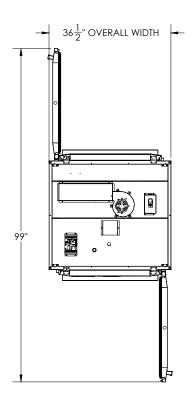
Rev. 10/22/24 Printed in U.S.A.

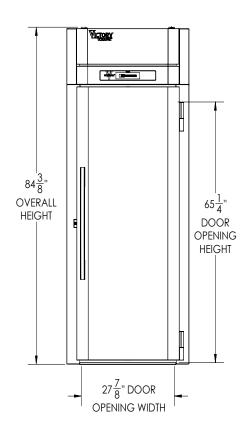
PPROVAL.	DATE:

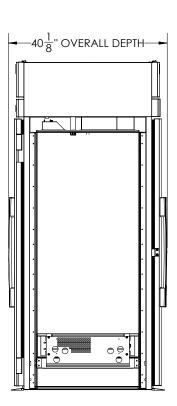


HISA-1D-1-PT









We reserve the right to change specifications and product design without notice. Such revisions do not entitle the buyer to corresponding changes, improvements, additions or replacements for previously purchased equipment. Dimensional tolerances +/- 1/4". Metric dimensions (MM)

12" Top clearance is required

CHARACTERISTICS		ELECTRICAL DATA		SHIPPING DETAILS	
Net Capacity (cubic ft.)	38.7	Cabinet Voltage	208-240/60/1	Height	88"
Width, Overall (in.)	36 1/2"	Total Amperes	6.8	Width	45"
Depth, Overall (with handle)	40 1/8"	NEMA Plug	6-20P	Depth	45"
Height Overall	84 3/8"	HEATING DATA		Crated Weight	388 lbs
Depth, Door Open 90°	99"	Heater Watts	1500		
Door Openings (in.)	27 7/8" x 65 1/4"				
No. Of Doors	2				

3779 Champion Blvd, Winston-Salem, NC 27105 | ph: (888) 845-9800 | fax: (800) 253-5168

Rev. 10/22/24 Printed in U.S.A.

