

PROJECT:		
ITEM #	QT`	Y:
MODEL #		
AIA #	SIS #	

## PASS-THRU GLASS HALF-DOOR WARMING CABINET

HSA-1D-1-PT-HG



## **EXCLUSIVE WARRANTY**

- 7 Year Parts & Labor Warranty
- Exclusive 2 Year Warranty On Magnetic Door Gaskets
- Lifetime Warranty On Handles & Hinges (parts only)







#### CABINET CONSTRUCTION

- · Stainless Steel Exterior
- · Aluminum Interior
- Glass Half-Door
- · Heavy Duty Cam Lift Hinges With 120 Stay-Open Feature
- · LED On/Off Selection Within Controller
- · Heavy-Duty Cylinder Locks
- · Adjustable Door Wiper Gaskets
- One Piece, Snap-In Magnetic Door Gaskets
- · Low Profile Vertical Door Handles
- · Hinged Front Shroud
- · Energy Saving Thermal Breaker
- · Stainless Steel Breaker Caps
- · 3 Silver Freeze Wire Shelves
- · 6" High Adjustable Stainless Steel Legs
- 8' Cord And Plug (see electrical data for details)

#### **FEATURES**

- Full Electronic Control With Touchpoint Interface
- · Adjustable Electronic Temp Control From 80°F To 180°F
- · Built-In, Adjustable Humidity Control Vent
- Safety Shielded Strip Type Heating Elements
- Externally Mounted Blower Maintains Even Temperatures
- Manager's Lockout Feature



Please Verify Qualifying Units By Visiting: www.energystar.gov/cfs

### **OPTIONS & ACCESSORIES**

- · Stainless Steel Back And Shroud
- · Stainless Steel Kick Plate
- Ultra Glass Half-Door (as shown above)
- · Additional Shelves

- Tray Slides (type A & A/C)
- Door Swing Orientation (at time of order)
- 6" Seismic Leas
- 3" Or 6" Casters

3779 Champion Blvd, Winston-Salem, NC 27105 ph: (888) 845-9800 | fax: (800) 253-5168

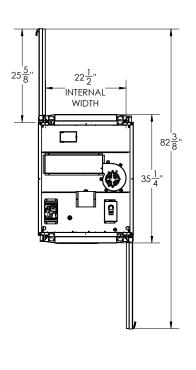
Rev. 7/1/24 Printed in U.S.A.

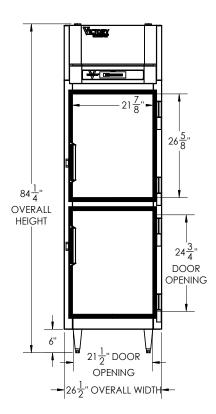
DDRU/VI ·	DATE:

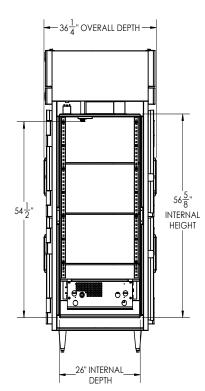


# HSA-1D-1-PT-HG









We reserve the right to change specifications and product design without notice. Such revisions do not entitle the buyer to corresponding changes, improvements,  $additions\ or\ replacements\ for\ previously\ purchased\ equipment.\ Dimensional\ tolerances\ +/-\ 1/4".\ Metric\ dimensions\ (MM)$ 

#### 12" Top clearance is required

CHARACTERISTICS		ELECTRICAL DATA		SHIPPING DETAILS	
Net Capacity (cubic ft.)	23.7	Cabinet Voltage	208-240/60/1	Height	88"
Width, Overall (in.)	26 1/2"	Total Amperes	6.8	Width	35"
Depth, Overall (with handle)	36 1/4"	NEMA Plug (8' cord)	6-20P	Depth	48"
Height Overall (6" legs)	84 1/4"	Heater Watts	1500	Crated Weight	537 lbs
Depth, Door Open 90°	82 3/8"				
Door Openings (in.)	21 1/2" × 24 3/4"				
No. Of Doors/Shelves	4/3				

3779 Champion Blvd, Winston-Salem, NC 27105 | ph: (888) 845-9800 | fax: (800) 253-5168 

Rev. 7/1/24 Printed in U.S.A.

