

Phone: (800) 441-8440 • (302) 653-3000 FAX: (302) 653-2065

Product Announcement

Short Form Specifications

Eagle Corner Mop Sink with Flush Edge, model
Constructed of type 304 stainless steel, with 8"- or 12"-deep fabricated
bowl. Includes full apron and drain with flat strainer plate.

Item #:	_
Model #: _	_
Project #:	
=	

EG8218B Rev. 03/23

New

Design and Construction Features

- Heavy gauge type 304 stainless steel bowl and skirt
- Fabricated bowl is fully welded and polished
- Bowl is creased to improve drainage and prevent pooling
- Front is 18" wide
- 1½"-wide top edge
- Bowl is fully welded in skirt
- Drain is 2" brass no-caulk shower drain with 4½" stainless steel strainer

Options available:

- 3-Pole mop holder
- 4-Pole mop holder
- Hose and bracket
- Service faucet

For custom configuration or fabrication needs, contact our $\textbf{SpecFAB}\xspace^{\texttt{Division}}.$

Phone: (302) 653-3000. FAX: (302) 653-2065. E-mail: quotes@eaglegrp.com

Corner Mop Sinks

with Flush Front Edge



corner mop sink #F2121-8-CNR

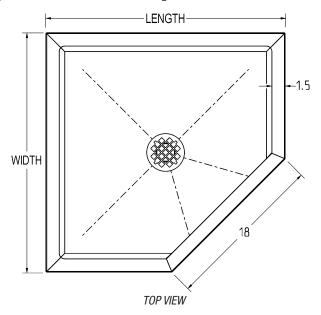
Five-sided corner construction allows easy access for use. 18"-wide front. 1½"-wide top edge. Included drain is no-caulk style, which easily attaches to plumbing stub up. Available in overall size of 24" x 24" with 21" x 21" sink bowl, or overall size of 27" x 27" with 24" x 24" sink bowl.

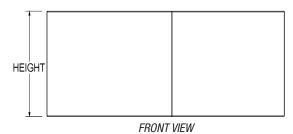
Four models offered: Two are 12" tall (with 8"-deep sink bowl) and the other two are 16" tall (with 12"-deep bowl).

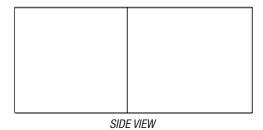




Eagle Corner Mop Sinks







	<u>bowl size</u> width x length x depth		overall size width x length x height		weight	
model #	in.	mm	in.	mm	lbs.	kg
F2121-8-CNR	21" x 21" x 8"	533 x 533 x 203	24" x 24" x 12"	610 x 610 x 305	76	34.5
F2121-12-CNR	21" x 21" x 12"	533 x 533 x 305	24" x 24" x 16"	610 x 610 x 406	89	40.3
F2424-8-CNR	24" x 24" x 8"	610 x 610 x 203	27" x 27" x 12"	686 x 686 x 305	91	41.3
F2424-12-CNR	24" x 24" x 12"	610 x 610 x 305	27" x 27" x 16"	686 x 686 x 406	97	44.0

Optional Accessories

			weight	
	model #	description	lbs.	kg
	312688	3-pole mop holder, 18" x 4" (457 x 102mm), projects out 1%" (35mm)	4	1.8
	321561	4-pole mop holder, 24" x 4" (610 x 102mm), projects out 1" (25mm)	4.5	2.0
	312689	Hose & bracket, 30" (762mm) length	8	3.6
	312690	Service faucet, 8" (203mm) center, ½" (13mm) NPT female inlets,	11	5.0
		comes with vacuum breaker		

Printed in U.S.A. ©2023 by Eagle Group

EG8218B Rev. 03/23