

Specification Sheet

Short Form Specifications

Eagle Director's Choice[®] Hot Food Service Counter, model . Top to be 16/304 stainless steel turned down on all sides. Fully welded 1% square stainless steel tubular frame with type 304 aprons on all sides. Sealed wells accept 12" x 20" food pans, and feature individual thermostatic controls. Single or three phase, wired to a 10['] cord and plug. Fully mobile with 5" poly tread casters, half with brake.





Options / Accessories

- End panels (in lieu of aprons)
- Front panels (in lieu of aprons) Convenience outlets Stainless steel tray slide*
- □ Plate shelves

 - Bullet feet (in lieu of casters) Removable undershelves
- * Available in solid ribbed, square tubular or round tubular. For front, rear, or ends. See spec sheet #EG33.07
- ** Available in hardwood, stainless steel, poly, or Richlite[®]. For front, rear, or ends. See spec sheet #EG33.07

EAGLE GROUP

Work shelf**

100 Industrial Boulevard, Clayton, DE 19938-8903 USA Phone: 302-653-3000 • Fax: 302-653-2065 www.eaglegrp.com

Foodservice Division: Phone 800-441-8440 MHC/Retail Display Divisions: Phone 800-637-5100

For custom configuration or fabrication needs, contact our SpecFAB® Division. Phone: 302-653-3000 • Fax: 302-653-3091 • e-mail: specfab@eaglegrp.com

Item No.:	
Project No.:	
S.I.S. No.:	

Director's Choice® Hot Food Service Counters

MODELS:

🗅 DCS3-TMU-A	DCS5-TMU-B
🗆 DCS3-TMU-B	🖵 DCS5-TMU-B-3
🖵 DCS3-TMU-B-3	🗅 DCS5-TMU-C
🖵 DCS3-TMU-C	🗅 DCS5-TMU-C-3
🖵 DCS3-TMU-C-3	🖵 DCS6-TMU-B
🖵 DCS4-TMU-B	🖵 DCS6-TMU-B-3
🖵 DCS4-TMU-B-3	🖵 DCS6-TMU-C
🖵 DCS4-TMU-C	🖵 DCS6-TMU-C-3
🗆 DCS4-TMU-C-3	

DCS4-TMLL-B DCS4-TMLL-B-3 DCS4-TMLL-C DCS4-TMLL-C-3 DCS4-TMLR-B DCS4-TMLR-B-3 DCS4-TMLR-C DCS4-TMLR-C-3 Catalog Specification Sheet No. EG33

Design and Construction Features—All Models

- Top is constructed of 16 gauge type 304 stainless steel, welded and polished.
- Welded 1½" (38mm) type 304 stainless steel square tubular base construction.
- Fully-insulated heat wells are sealed, accept 12" x 20" (305 x 508mm) food pans, and feature individual thermostat controls.
- Single or three phase, wired to a 10⁻ (3048mm) cord and plug.
- Fully mobile standard 5" (127mm) poly tread casters.
- ¾" (19mm) drain.

"U"-Shaped Models

 Includes eight 5" (127mm)-diameter casters, four with brake.

"L"-Shaped Models

 Includes five 5" (127mm)-diameter casters, three with brake.





EG33.20 Rev. 08/12

Director's Choice® Hot Food Service Counters

Spec sheets available for viewing, printing or downloading from our online literature library at www.eaglegrp.com

Eagle Foodservice Equipment, Eagle MHC, SpecFAB®, and Retail Display are divisions of Eagle Group. ©2012 by the Eagle Group





Item No.:	
Project No.:	
-	
S.I.S. No.:	

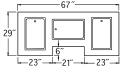
Director's Choice® Hot Food Service Counters

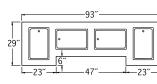
Model number with suffix **-A** = 120V unit with 1200W per well.

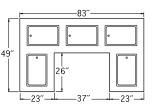
Model number with suffix -B = 208V/240V unit with 900W/1200W per well.

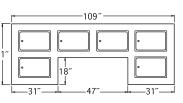
Model number with suffix -C = 208V/240V unit with 1200W/1600W per well.

"U" Shaped Units









#DCS3-TMU

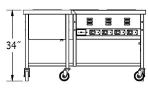
#DCS4-TMU

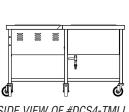
#DCS5-TMU

#DCS6-TMU

# of			SINGLE-PHASE			THREE-PHASE		
wells	volts	watts	amps	NEMA plug	model #	amps	NEMA plug	model #
3	120V	3600W	30.0A	5-50P	DCS3-TMU-A	-	-	n/a
3	208/240V	2700/3600W	13.0/15.0A	5-20P	DCS3-TMU-B	7.5/8.7A	15-20P	DCS3-TMU-B-3
3	208/240V	3600/4800W	17.3/20.0A	5-30P	DCS3-TMU-C	10.0/11.6A	15-20P	DCS3-TMU-C-3
4	208/240V	3600/4800W	17.3/20.0A	5-30P	DCS4-TMU-B	11.5/13.2A	15-20P	DCS4-TMU-B-3
4	208/240V	4800/6400W	23.1/26.7A	5-30P/5-50P	DCS4-TMU-C	15.3/17.7A	15-20P/15-30P	DCS4-TMU-C-3
5	208/240V	4500/6000W	21.6/25.0A	5-30P/5-50P	DCS5-TMU-B	15.0/17.3A	15-20P/15-30P	DCS5-TMU-B-3
5	208/240V	6000/8000W	28.8/33.3A	5-50P	DCS5-TMU-C	20.0/23.1A	15-30P/15-30P	DCS5-TMU-C-3
6	208/240V	5400/7200W	26.0/30.0A	5-50P	DCS6-TMU-B	15.0/17.3A	15-20P/15-30P	DCS6-TMU-B-3
6	208/240V	7200/9600W	34.6/40.0A	5-50P	DCS6-TMU-C	20.0/23.1A	15-30P/15-30P	DCS6-TMU-C-3

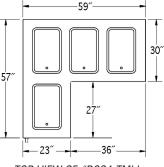
"L" Shaped Units

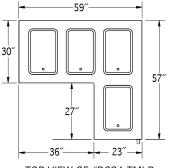




FRONT VIEW OF #DCS4-TMLL (OPERATOR'S SIDE)

SIDE VIEW OF #DCS4-TMLL





TOP VIEW OF #DCS4-TMLL

TOP VIEW OF #DCS4-TMLR

# of			-	SINGLE-PHASE			THREE-PHASE		
wells	volts	watts	amps	NEMA plug	model #	amps	NEMA plug	model #	
4	208/240V	3600/4800W	17.3/20.0A	5-30P	DCS4-TMLL-B	11.5/13.2A	15-20P	DCS4-TMLL-B-3	
4	208/240V	4800/6400W	23.1/26.7A	5-30P/5-50P	DCS4-TMLL-C	15.3/17.7A	15-20P/15-30P	DCS4-TMLL-C-3	
4	208/240V	3600/4800W	17.3/20.0A	5-30P	DCS4-TMLR-B	11.5/13.2A	15-20P	DCS4-TMLR-B-3	
4	208/240V	4800/6400W	23.1/26.7A	5-30P/5-50P	DCS4-TMLR-C	15.3/17.7A	15-20P/15-30P	DCS4-TMLR-C-3	

"TMLL" indicates fourth well at left, standing at operator's side of unit. "TMLR" indicates fourth well at right, standing at operator's side of unit.

EAGLE GROUP

100 Industrial Boulevard, Clayton, DE 19938-8903 USA Phone: 302-653-3000 • Fax: 302-653-2065 www.eaglegrp.com

Foodservice Division: Phone 800-441-8440 MHC/Retail Display Divisions: Phone 800-637-5100 Printed in U.S.A. ©2012 by Eagle Group **Rev. 08/12**

Spec sheets available for viewing, printing or downloading from our online literature library at www.eaglegrp.com

Although every attempt has been made to ensure the accuracy of the information provided, we cannot be held responsible for typographical or printing errors. Information and specifications are subject to change without notice. Please confirm at time of order.